MATERIALS

1. Brick 1 2. Brick 2





KEY PLAN


MRPREALTY

680 Rhode Island Ave. | Washington, DC

July 13, 2015 | **1.231**

SK+I

Block 1B - East Elevation



KEY PLAN

MRP REALTY

680 Rhode Island Ave. | Washington, DC

July 13, 2015 | **1.232**

60' 30'

MATERIALS

1. Brick 1

Block 1B -South Courtyard Elevation



KEY PLAN

MRPIREALTY

680 Rhode Island Ave. | Washington, DC

July 13, 2015 | **1.233**

Block 1B -North Courtyard Elevation

60'

MATERIALS

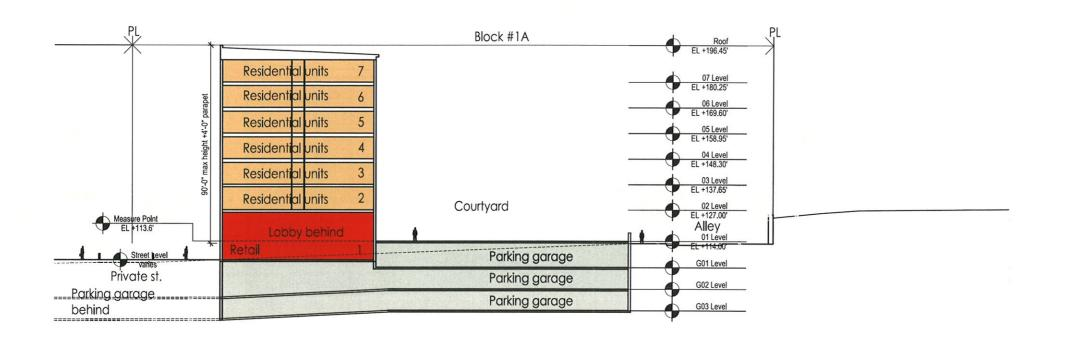
1. Brick 1 2. Brick 2



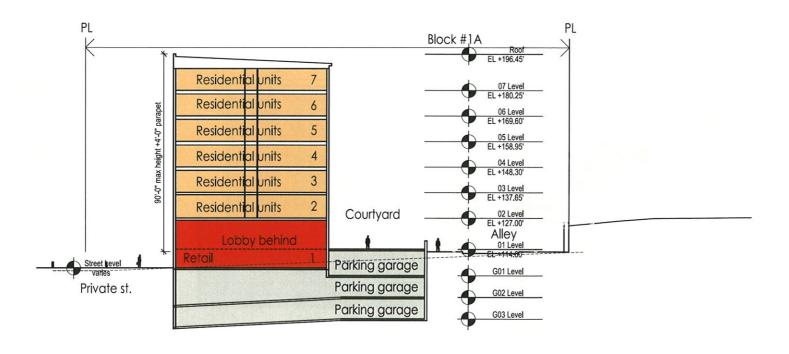
MRP REALTY

680 Rhode Island Ave. | Washington, DC

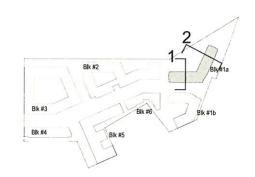
July 13, 2015 | **1.234**



Section 1



Section 2



KEY PLAN

MRPREALTY

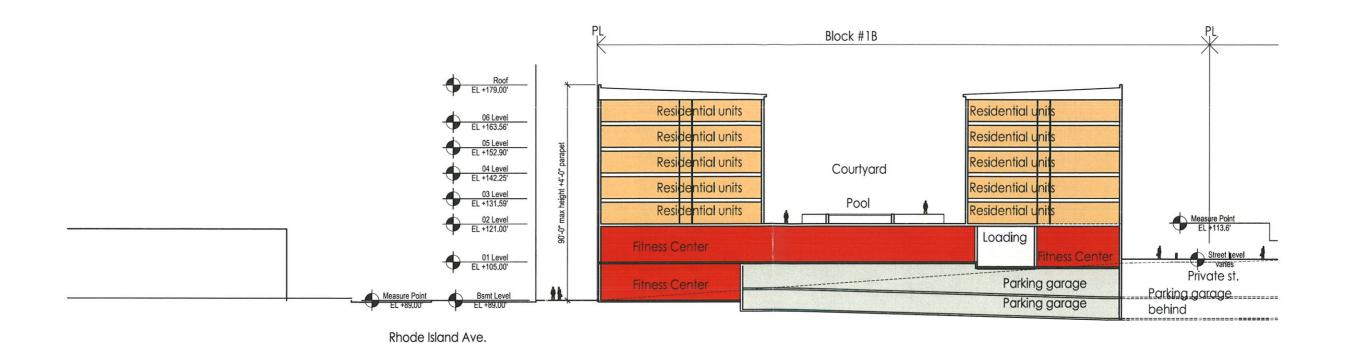
680 Rhode Island Ave. | Washington, DC

July 13, 2015 | **1.301**

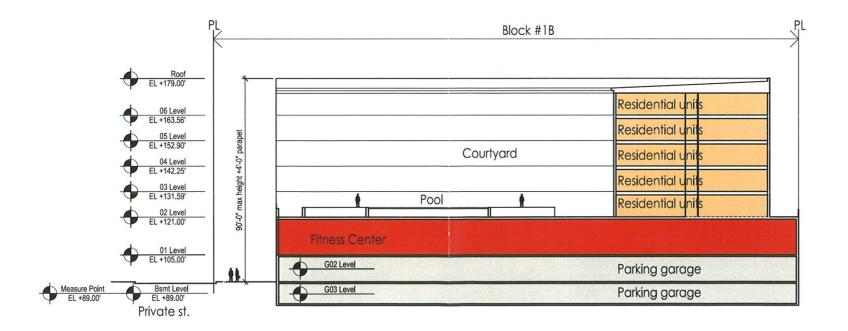
SK+I

Block 1A Section

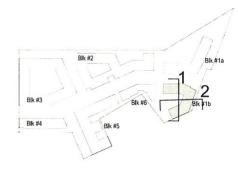




Section 1



Section 2



KEY PLAN


MRP REALTY

680 Rhode Island Ave. | Washington, DC

July 13, 2015 | **1.302**

Block 1B Section

SK+I





MRPREALTY

680 Rhode Island Ave. | Washington, DC

KEY PLAN

July 13, 2015 | **1.501**