

KEY PLAN

MRPREALTY

680 Rhode Island Ave. | Washington, DC

July 13, 2015 | **1.224**

SK+I

Block 1A -West Elevation





MATERIALS

- 1. Brick 1
- 2. Brick 2
- 3. Metal Balcony
- 4. Metal Channel 5. Metal Panel 1
- 6. Metal Panel 2
- 7. Metal Railing 8. Metal Window 1
- 9. Metal Window 2
- 10. Precast Stone 1
- 11. Precast Stone 2
- 12. Stone

KEY PLAN

MRPREALTY

680 Rhode Island Ave. | Washington, DC

July 13, 2015 | **1.225**

Block 1A -North Courtyard Elevation	1
-------------------------------------	---



KEY PLAN


MRP REALTY

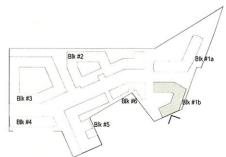
680 Rhode Island Ave. | Washington, DC

July 13, 2015 | 1.226

Block 1A -West Courtyard Elevation

30' 60'





KEY PLAN

MRPREALTY

680 Rhode Island Ave. | Washington, DC

July 13, 2015 | **1.227**

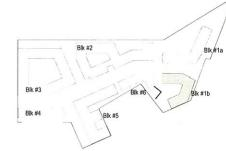
Block 1B -South Elevation

MATERIALS

3. Metal Balcony 4. Metal Channel 5. Metal Panel 1 6. Metal Panel 2

1. Brick 1 2. Brick 2





KEY PLAN

MRP REALTY

680 Rhode Island Ave. | Washington, DC

July 13, 2015 | **1.228**

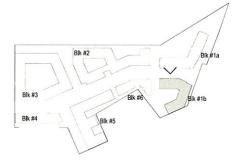
Block 1B -West Elevation

60' 30'

MATERIALS

MATERIALS





KEY PLAN

MRPREALTY

680 Rhode Island Ave. | Washington, DC

July 13, 2015 | **1.229**

Block 1B - North Elevation



KEY PLAN

MRP REALTY

680 Rhode Island Ave. | Washington, DC

July 13, 2015 | **1.230**

Block 1B - Northeast Elevation

60' 15' 30'

MATERIALS