





Facade 1 (West)

Facade 2 (Middle)

Facade 3 (East)

Common Materials







West Building Materials:

- 1. Cement Panel 1 Buff Color
- 2. Cement Panel Accent 1 Pearl Color
- 3. Vision Glass 1 Blue Color
- 4. Window Frame 1 Silver Color
- 5. Balcony Skim Coat 1 Sand Color








Middle Building Materials:

- 1. Cement Panel 2 Clay Color
- 2. Cement Panel Accent 2 Clay Color
- 3. Vision Glass 2 Green Color
- 4. Window Frame 2 Bronze Color
- 5. Balcony Skim Coat 2 Plum Color







East Building Materials:

- 1. Cement Panel 3 Rust Color
- 2. Cement Panel Accent 3 Gray Color
- 3. Vision Glass 3 Gray Color
- 4. Window Frame 3 Copper Color
- 5. Balcony Skim Coat 3 Conc. Gray Color







Common & Podium Materials:

- 1. Exposed Concrete
- 2. Integrated Green Wall System
- 3. Ceramic Panel
- 4. Aluminum Storefront System
- 5. Powder Coated Metal Charcoal

*Flexibility is requested to vary the final selection of exterior materials within the color ranges and general material types proposed, based on availability at the time of construction. Quality of materials will not be reduced.



- Solid Wall Cladding
 Cement Panel 1 Buff Color
- 2. Accent Grid

 Cement Panel Accent 1 Pearl Color
- Vision Glass
 Color 1 Blue Color
- 4. Window Frame Color 1 - Silver Color
- Balcony Soffit
 Skim Coat 1 Sand Color





- Solid Wall Cladding
 Cement Panel 2 Clay Color
- Edge Cover & Vertical Grid
 Cement Panel Accent 2 Clay Color
- Vision Glass
 Color 2 Green Color
- 4. Window Frame
 Color 2 Bronze Color
- Balcony Soffit
 Skim Coat 2 Plum Color





- Solid Wall Cladding
 Cement Panel 3 Rust Color
- 2. Edge Cover


 Cement Panel Accent 3 Gray Color
- Vision Glass
 Color 3 Gray Color
- 4. Window Frame
 Color 3 Copper Color
- 5. Balcony Soffit
 Skim Coat 3 Concrete Gray Color





- 1. Fascia
 Metal Panel 1 Pearl Color
- 2. Soffit Cement Panel 1 - Buff Color
- 3. Vertical Elements
 Architectural Concrete
- 4. Glazing System
 Aluminum Storefront
- 5. Infill Integrated Green Wall
















- Fascia
 Cement Panel 2 Clay Color
- 2. Soffit Cement Panel 2 Clay Color
- Vertical Elements
 Ceramic Panel
- 4. Glazing System
 Aluminum Storefront
- 5. Louvers & Canopy

 Metal 1 Charcoal Color


















- 1. Fascia
 Exposed Concrete
- 2. Soffit **Exposed Concrete**
- 3. Vertical Elements **Exposed Concrete**
- 4. Glazing System

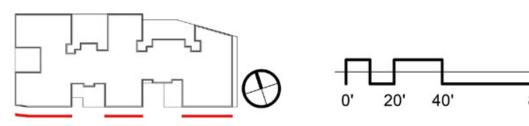
 Aluminum Storefront
- 5. Infill Integrated Green Wall





^{*} Exhaust vents to be integrated into final façade designs NO through-wall HVAC units will be on building elevations.



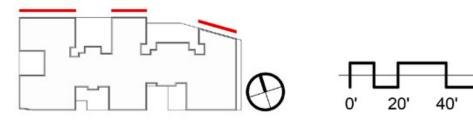


^{*}Ground floor retail elevations are illustrative and intended to describe the character and scale for the base of the building. The actual retail elevations will be developed by individual retail tenants, approved by the building owner, and may change over time to accommodate leasing cycles.

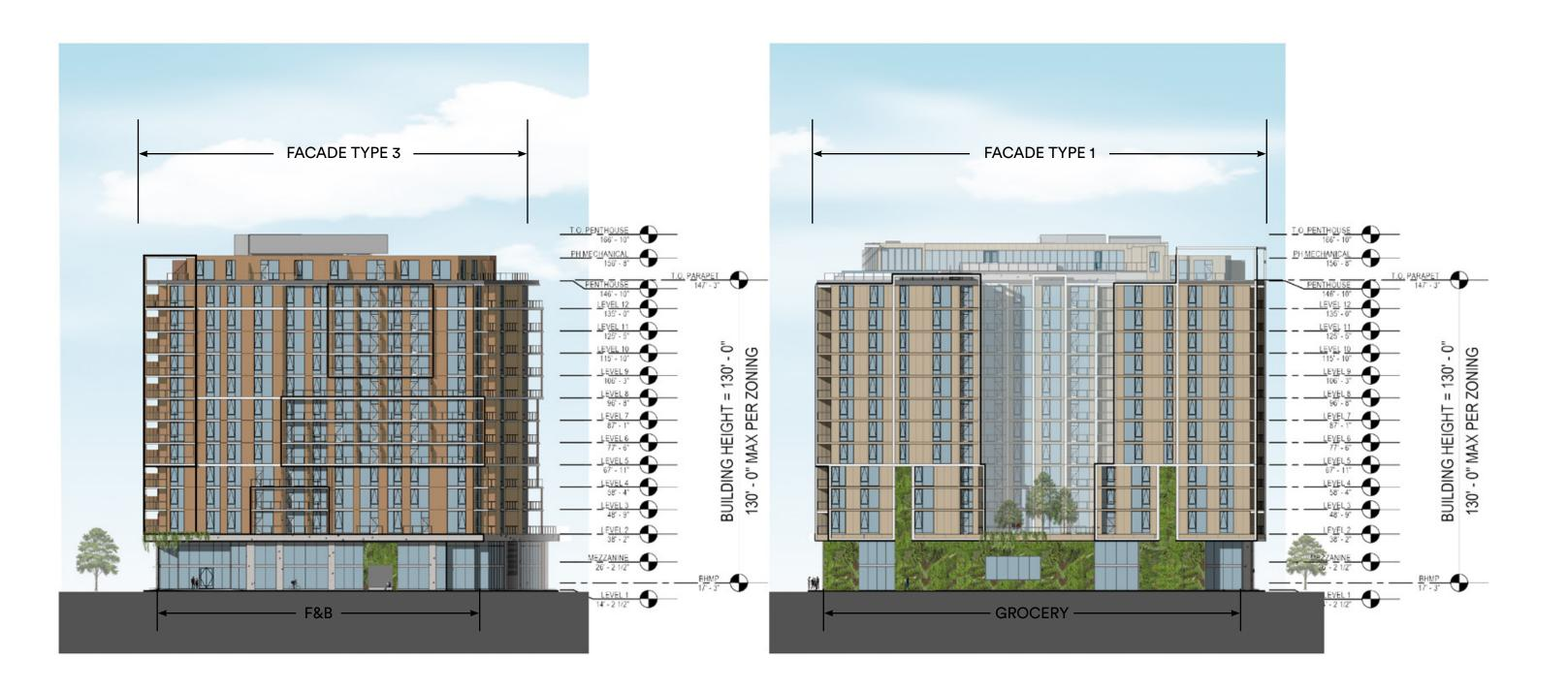


^{*} Exhaust vents to be integrated into final façade designs NO through-wall HVAC units will be on building elevations.



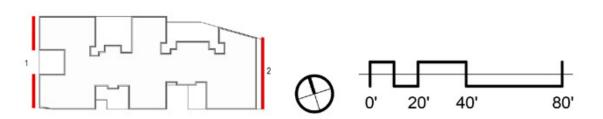


^{*}Ground floor retail elevations are illustrative and intended to describe the character and scale for the base of the building. The actual retail elevations will be developed by individual retail tenants, approved by the building owner, and may change over time to accommodate leasing cycles.



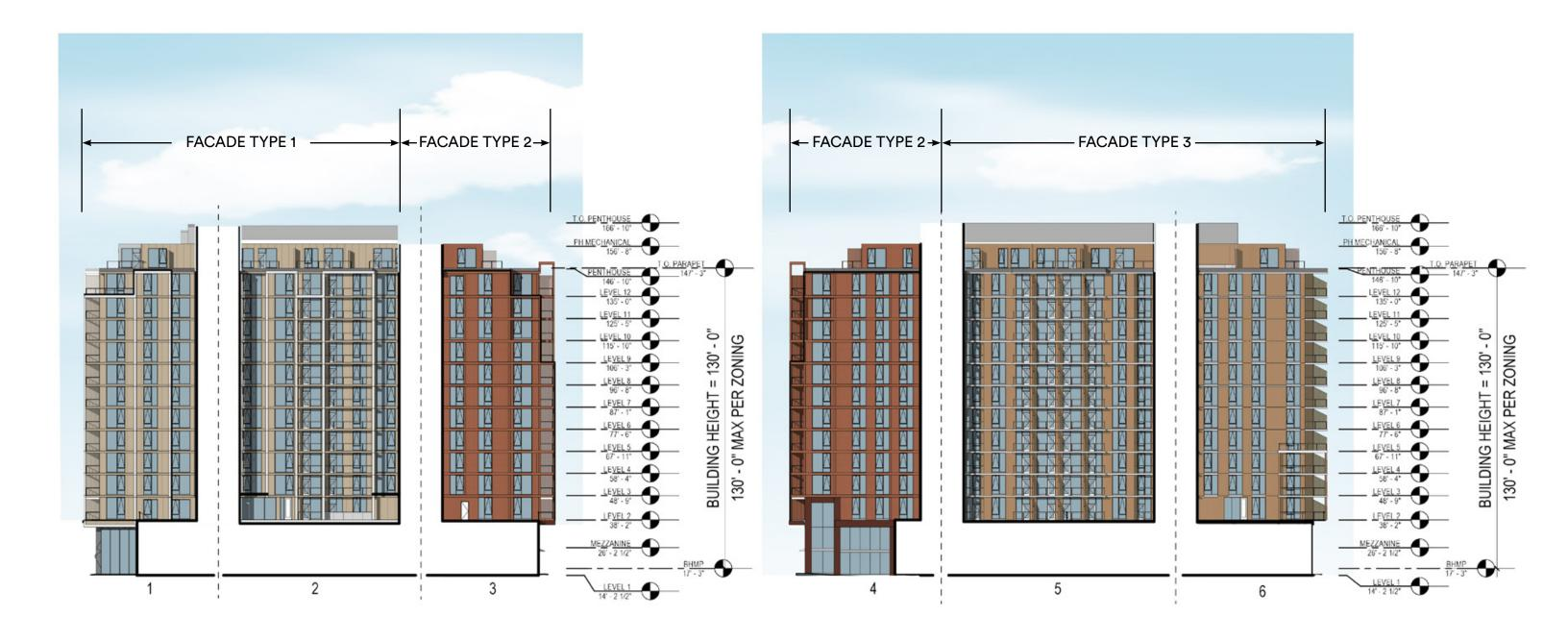
^{*} Exhaust vents to be integrated into final façade designs NO through-wall HVAC units will be on building elevations.

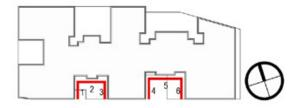


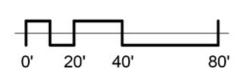


Elevation - East & West | A6.03

^{*}Ground floor retail elevations are illustrative and intended to describe the character and scale for the base of the building. The actual retail elevations will be developed by individual retail tenants, approved by the building owner, and may change over time to accommodate leasing cycles.







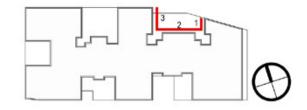
^{*}Ground floor retail elevations are illustrative and intended to describe the character and scale for the base of the building. The actual retail elevations will be developed by individual retail tenants, approved by the building owner, and may change over time to accommodate leasing cycles.

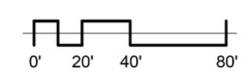
^{*} Exhaust vents to be integrated into final façade designs NO through-wall HVAC units will be on building elevations.



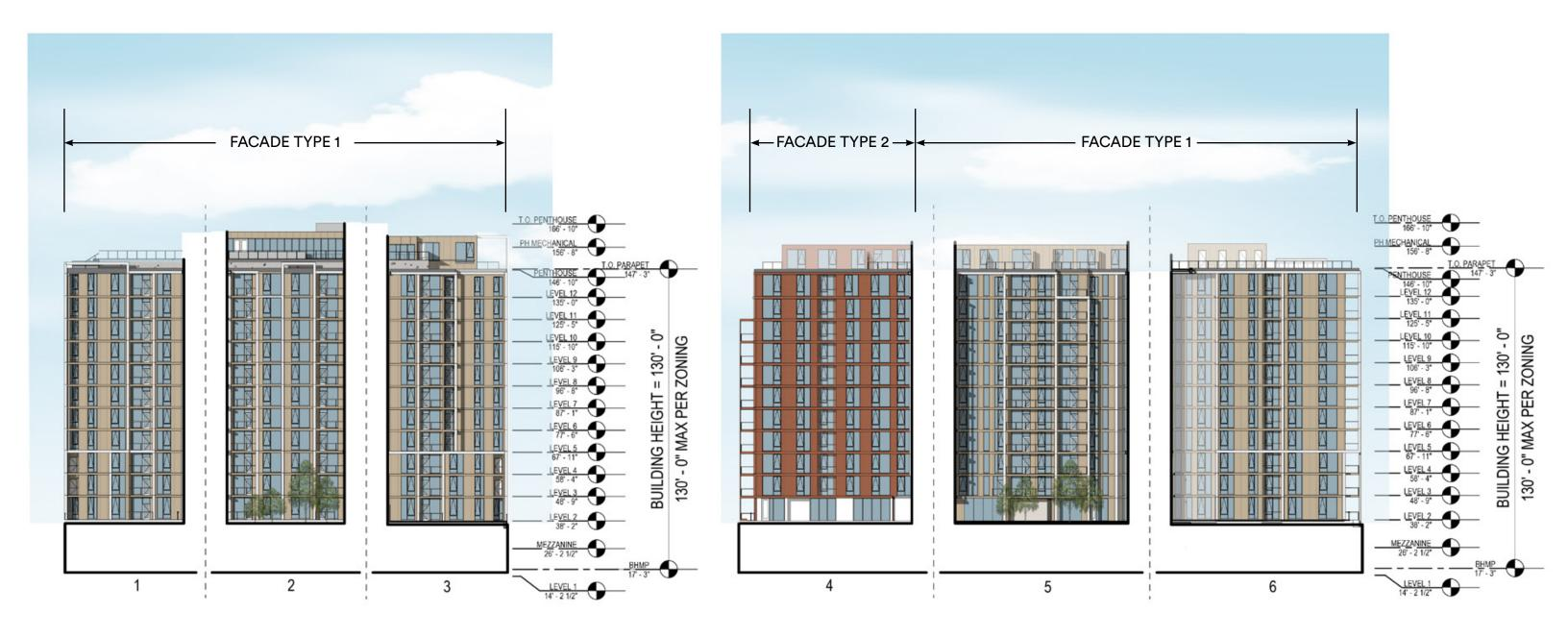
^{*} Exhaust vents to be integrated into final façade designs NO through-wall HVAC units will be on building elevations.

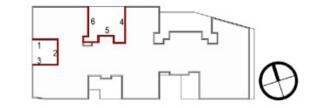


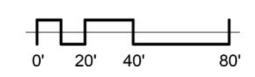




^{*}Ground floor retail elevations are illustrative and intended to describe the character and scale for the base of the building. The actual retail elevations will be developed by individual retail tenants, approved by the building owner, and may change over time to accommodate leasing cycles.







^{*}Ground floor retail elevations are illustrative and intended to describe the character and scale for the base of the building. The actual retail elevations will be developed by individual retail tenants, approved by the building owner, and may change over time to accommodate leasing cycles.

^{*} Exhaust vents to be integrated into final façade designs NO through-wall HVAC units will be on building elevations.