





1200 5TH STREET NW

ZONING COMMISSION PUBLIC HEARING

January 16, 2020













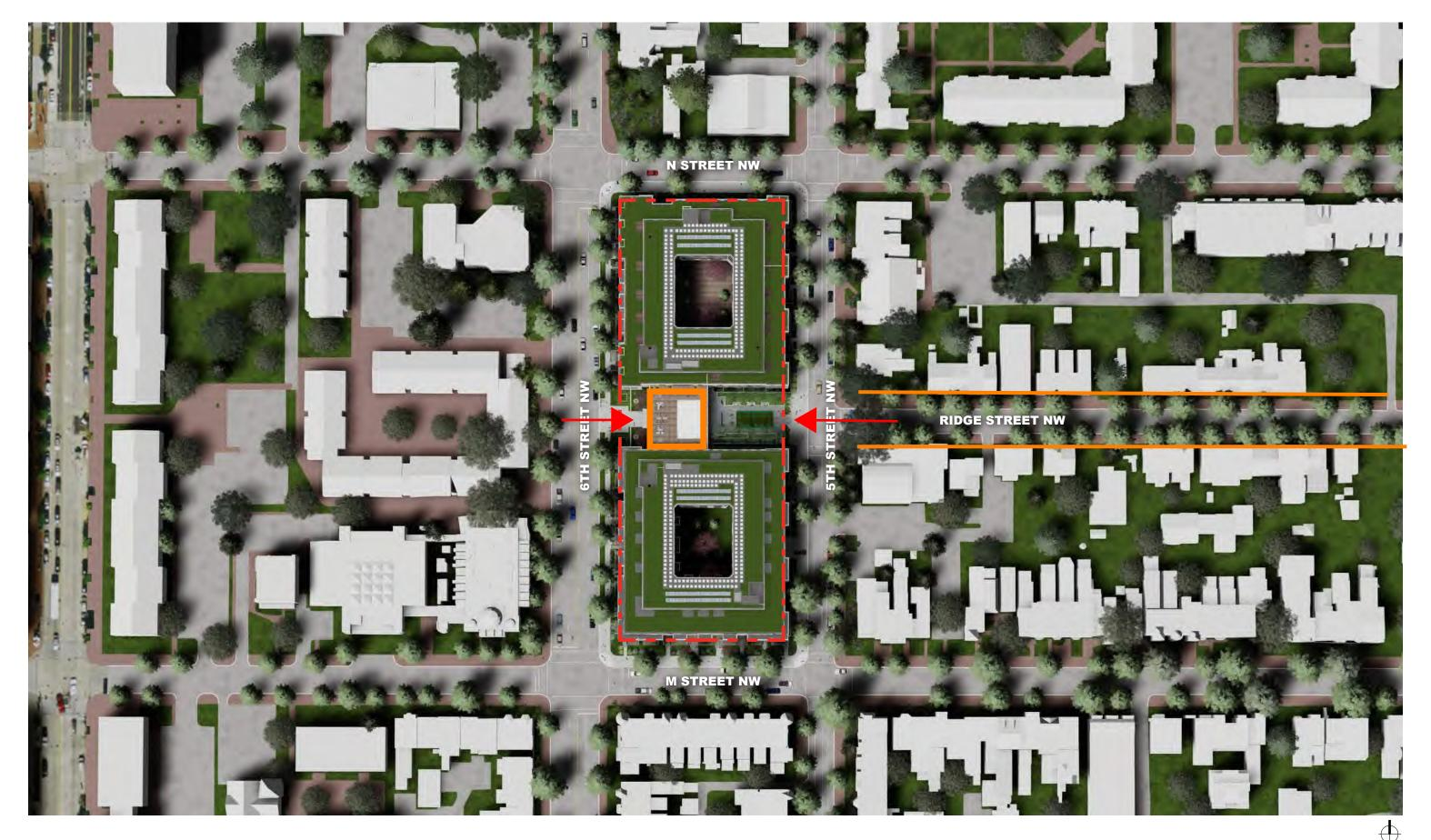
©2019 Torti Gallas Urban | 650 F Street, NW Suite 690 | Washington, DC | 202.232.3132

MIDCITY FINANCIAL

TORTI GALLAS URBAN, INC.

TORTI GALLAS URBAN











©2019 Torti Gallas Urban | 650 F Street, NW Suite 690 | Washington, DC | 202.232.3132







©2019 Torti Gallas Urban | 650 F Street, NW Suite 690 | Washington, DC | 202.232.3132







©2019 Torti Gallas Urban | 650 F Street, NW Suite 690 | Washington, DC | 202.232.3132







©2019 Torti Gallas Urban | 650 F Street, NW Suite 690 | Washington, DC | 202.232.3132





SITE PLAN WITH CONTEXT



©2019 Torti Gallas Urban | 650 F Street, NW Suite 690 | Washington, DC | 202.232.3132



MIDCITY FINANCIAL TORTI GALLAS URBAN, INC.



©2019 Torti Gallas Urban | 650 F Street, NW Suite 690 | Washington, DC | 202.232.3132







SOUTH ELEVATION

December 20, 2019 ©2019 Torti Gallas Urban | 650 F Street, NW Suite 690 | Washington, DC | 202.232.3132





MIDCITY FINANCIAL TORTI GALLAS URBAN, INC.

MATERIALS LEGEND

- 1 Masonry Color #1
- 2 Masonry Color #2
- 3 Cementitious Panel
- 4 Cast Stone

- 5 Windows & Doors
- 6 Railing
- 7 Metal Panel



CEMENTITIOUS PANEL

METAL PANEL





CAST STONE

WINDOWS & DOORS



MASONRY - COLOR #1



MASONRY - COLOR #2

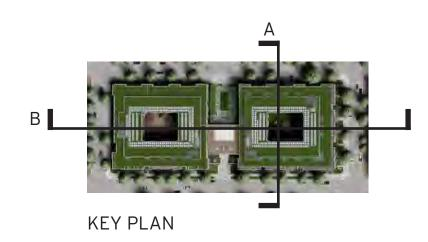


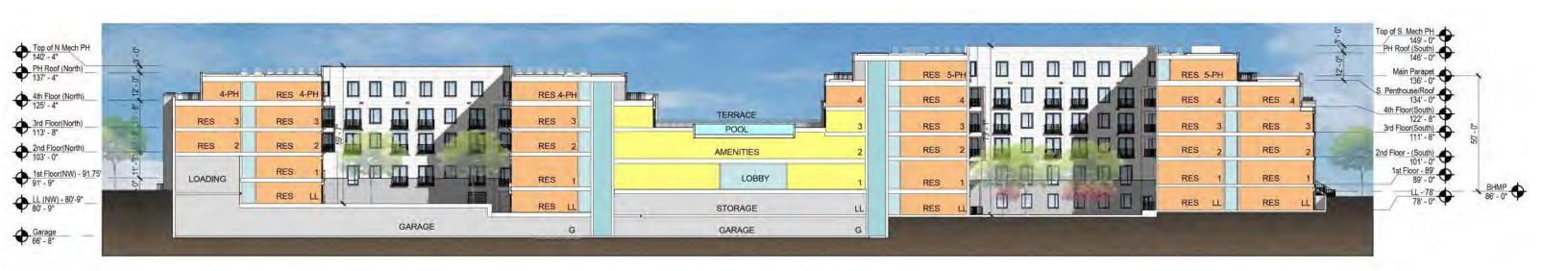
ENLARGED ELEVATIONS

1200 5TH STREET NW



TRANSVERSE SECTION - A





LONGITUDINAL SECTION - B



MIDCITY






TORTI GALLAS URBAN

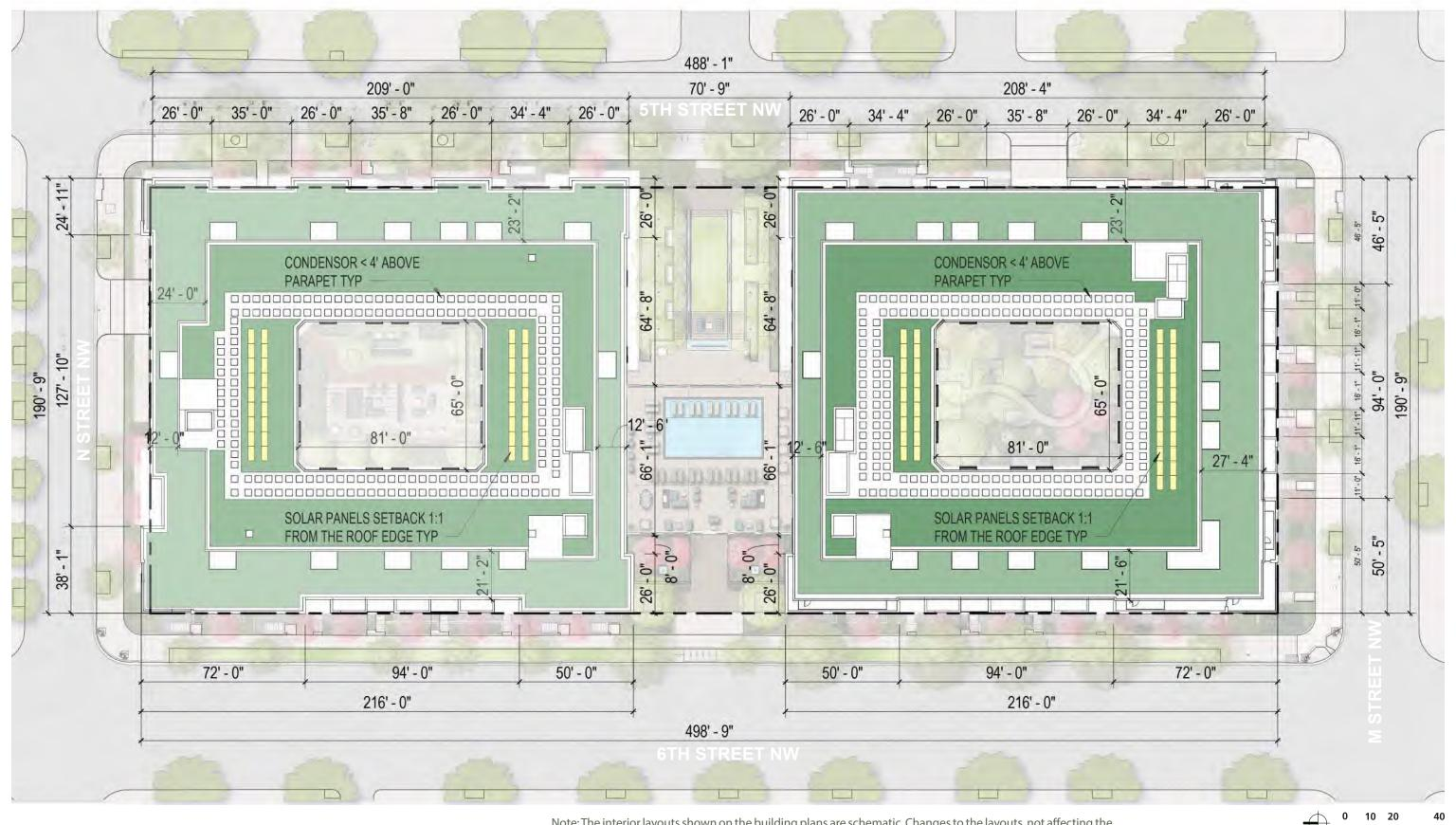
December 20, 2019

©2019 Torti Gallas Urban | 650 F Street, NW Suite 690 | Washington, DC | 202.232.3132

MIDCITY

Note: The interior layouts shown on the building plans are schematic. Changes to the layouts, not affecting the exterior envelope or the square footage distribution, may occur. For additional dimensions see sheet A08





TORTI GALLAS URBAN

December 20, 2019

©2019 Torti Gallas Urban | 650 F Street, NW Suite 690 | Washington, DC | 202.232.3132

MIDCITY FINANCIAL

TORTI GALLAS URBAN, INC.

Note: The interior layouts shown on the building plans are schematic. Changes to the layouts, not affecting the exterior envelope or the square footage distribution, may occur. For additional dimensions see sheet A08

■ PROPOSED SOLAR PANELS

