











# **Specifications**

### Luminaire

**Height:** 5-3/4" (14.6 cm)

**Width:** 12-1/2" (31.8 cm)

**Depth:** 7-1/2" (19.1 cm)

**Weight:** 6 lbs. (2.7 kg)



#### Catalog Number

Notes

Туре

lit the Tab key or mouse over the page to see all interactive elements.

### Introduction

The Architectural WSTM Mini-Wall Sconce is now available with the latest in LED technology. The result is a long-life, maintenance-free product with typical energy savings of 87% over metal halide versions. The diffuse lens eliminates harsh glare while producing comfortable illumination.

The WSTM LED is ideal for replacing existing 50-100W metal halide or 26-42W compact fluorescent wall-mounted products and can be mounted in either lens up or lens down orientation. The expected service life is over 10 years of nighttime use.

# **Ordering Information**

# **EXAMPLE: WSTM LED 2A 40K 120 DDBTXD**

WSTM LED													
Series	LEDs		Color temperature		Voltage	Mounting		Control options		Other options		Finish (required)	
WSTM LED	1A 2A	One engine Two engines	30K 40K	3000K 4000K	120 277 <sup>1</sup>	(blank)	ed included  Surface mount ed separately <sup>2</sup> Uptilt 5 degrees	Shi PE	ipped installed Photoelectric cell, button type	(blank) CGL	d installed Diffusing glass lens Clear glass lens d separately <sup>2</sup> Wire guard <sup>3</sup>	DDBXD DBLXD DNAXD DWHXD DDBTXD DBLBXD DNATXD DWHGXD DSSTXD	Dark bronze Black Natural aluminum White Textured dark bronze Textured black Textured natural aluminum Textured white Textured sandstone

# Stock configurations are offered for shorter lead times:

# Stock Part Number

WSTM LED 1A 40K 120 DDBTXD

WSTM LED 2A 40K 120 DDBTXD

### Accessories

Ordered and shipped separately.

WSTMUT5 DDBXD U 5 degree uptilt accessory (specify finish)
WSTMWG U Wire quard accessory

### NOTES

- Includes step-down transformer; see page 2 for more information.
- Also available as a separate accessory; see Accessories information at left.
- Not for inverted mounting.



### **Performance Data**

### **Lumen Output**

Lumen values are from photometric tests performed in accordance with IESNA LM-79-08. Data is considered to be representative of the configurations shown, within the tolerances allowed by Lighting Facts.

				30K					40K				
LEDs	LEDs	Performance	System	(3000K, 80 CRI)				(4000K, 80 CRI)					
	Package	Watts <sup>1</sup>	Nominal Lumens	В	U	G	LPW	Nominal Lumens	В	U	G	LPW	
	1A	1AK	9	673	0	0	0	75	733	0	0	1	81
	2A	2AK	17	1,308	1	0	0	77	1,277	1	0	0	75

1 See electrical load chart for 277V system watts.

# **Lumen Ambient Temperature (LAT) Multipliers**

Use these factors to determine relative lumen output for average ambient temperatures from 0-40°C (32-104°F).

Amb	Lumen Multiplier	
0°C	32°F	1.05
10°C	50°F	1.03
20°C	68°F	1.01
25°C	77°F	1.00
30°C	86°F	0.99
40°C	104°F	0.97

# **Projected LED Lumen Maintenance**

Data references the extrapolated performance projections for the **WSTM LED** platform in a **25°C ambient**, based on 10,000 hours of LED testing (tested per IESNA LM-80-08 and projected per IESNA TM-21-11).

To calculate LLF, use the lumen maintenance factor that corresponds to the desired number of operating hours below. For other lumen maintenance values, contact factory.

Operating Hours	0	25,000	50,000	100,000	
Lumen Maintenance Factor	1.0	0.86	0.74	0.54	

### **Electrical Load**

		Current (A)				
LEDs	System Watts	120	277			
	9W	0.08	-			
1A	13W1	_	0.06			
2A	17W	0.15	_			
	22W1	_	0.09			


1 Higher wattage is due to electrical losses from step-down transformer.

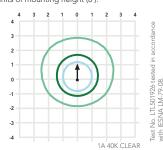
# **Photometric Diagrams**

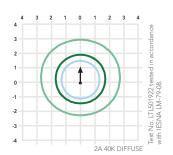
To see complete photometric reports or download .ies files for this product, visit Lithonia Lighting's WSTM LED homepage.

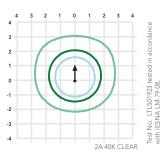
Isofootcandle plots for the WSTM LED 40K. Distances are in units of mounting height (8')











### **FEATURES & SPECIFICATIONS**

### INTENDED USE

The classic architectural shape of the WSTM LED was designed for applications such as hospitals, schools, malls, restaurants, and commercial buildings. The long-life LEDs make this luminaire nearly maintenance-free.

### CONSTRUCTION

The single-piece die-cast aluminum housing integrates a heat sink to optimize thermal transfer from the internal light engine and promote long life. The die-cast door frame is fully gasketed with a one-piece solid silicone gasket to keep out moisture and dust, providing an IP65 rating for the luminaire.

### **FINISH**

Exterior parts are protected by a zinc-infused Super Durable TGIC thermoset powder-coat finish that provides superior resistance to corrosion and weathering. A tightly controlled multi-stage process ensures a minimum 3 mils thickness for a finish that can withstand extreme climate changes without cracking or peeling. Standard Super Durable colors include dark bronze, black, natural aluminum, sandstone and white. Available in textured and non-textured finishes.

### OPTICS

Light engines are 3000K (>80 CRI) or 4000K (>80 CRI). The WSTM LED has zero uplight and qualifies as a Nighttime Friendly™ product, meaning it is consistent with the LEED® and Green Globes™ criteria for eliminating wasteful uplight.

### ELECTRICAL

Light engine(s) consist of 42 high-efficacy LEDs mounted to a circuit board and integral aluminum heat sink to maximize heat dissipation and promote long life (50,000 hrs at  $25^{\circ}$ C, L74).

### INSTALLATION

Easily installed using provided mounting strap. Mount to any non-combustible vertical surface, over a 4" round or square recessed outlet box (by others). Back access through slotted gasket.

### LISTINGS

CSA certified to U.S. standards. Luminaire is IP65 rated and suitable for wet locations when mounted with the lens down. Rated for -30°C minimum ambient.

DesignLights Consortium® (DLC) qualified product. Not all versions of this product may be DLC qualified. Please check the DLC Qualified Products List at <a href="https://www.designlights.org">www.designlights.org</a> to confirm which versions are qualified.

### WARRANTY

Five-year limited warranty. Complete warranty terms located at www.acuitybrands.com/CustomerResources/Terms\_and\_conditions.asp

Actual performance may differ as a result of end-user environment and application. All values are design or typical values, measured under laboratory conditions at 25 °C. **Note:** Specifications subject to change without notice.



Search

### ACUITY BRANDS (/) > RESOURCES (/RESOURCES)

- > REGULATIONS CODES AND STANDARDS (/RESOURCES/REGULATIONS-CODES-AND-STANDARDS)
- > SUSTAINABILITY CODES (/RESOURCES/REGULATIONS-CODES-AND-STANDARDS/SUSTAINABILITY-CODES)
- > NIGHTTIME FRIENDLY

# **Nighttime Friendly Products**

**NIGHTTIME FRIENDLY** 

**QUALIFYING PRODUCTS** 

# What's Nighttime Friendly™?

Acuity Brands uses Nighttime Friendly to identify products that reduce negative impacts on the nighttime environment. Products designated with the Nighttime Friendly logo have no uplight, meet the IESNA definition for full cutoff optics and reduce high angle brightness. These measures of lighting performance are consistent with sustainability standards for light pollution reduction.

Increased emphasis on controlling stray light in outdoor applications is sending designers and communities in search of new lighting tools. With full cutoff light fixtures equipped with application specific optical systems, Acuity Brands can help you put the right amount of light in the right place.

# **References**

Nighttime Friendly Lighting and Luminaire Classification System (http://www.acuitybrands.com/-/media/Files/Acuity/Resources/Regulations Codes and Standards/Sustainability Codes/Nighttime Friendly/Nighttime Friendly Classifications.pdf? la=en)

Regulations, Codes and Standards (/resources/regulations-codes-and-standards)