


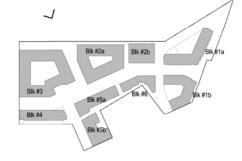
MRP|REALTY

680 Rhode Island Ave. | Washington, DC

February 26, 2016

0.22



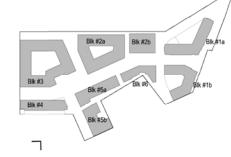


MRPIREALTY

680 Rhode Island Ave. | Washington, DC

February 26, 2016 | **0.23** 

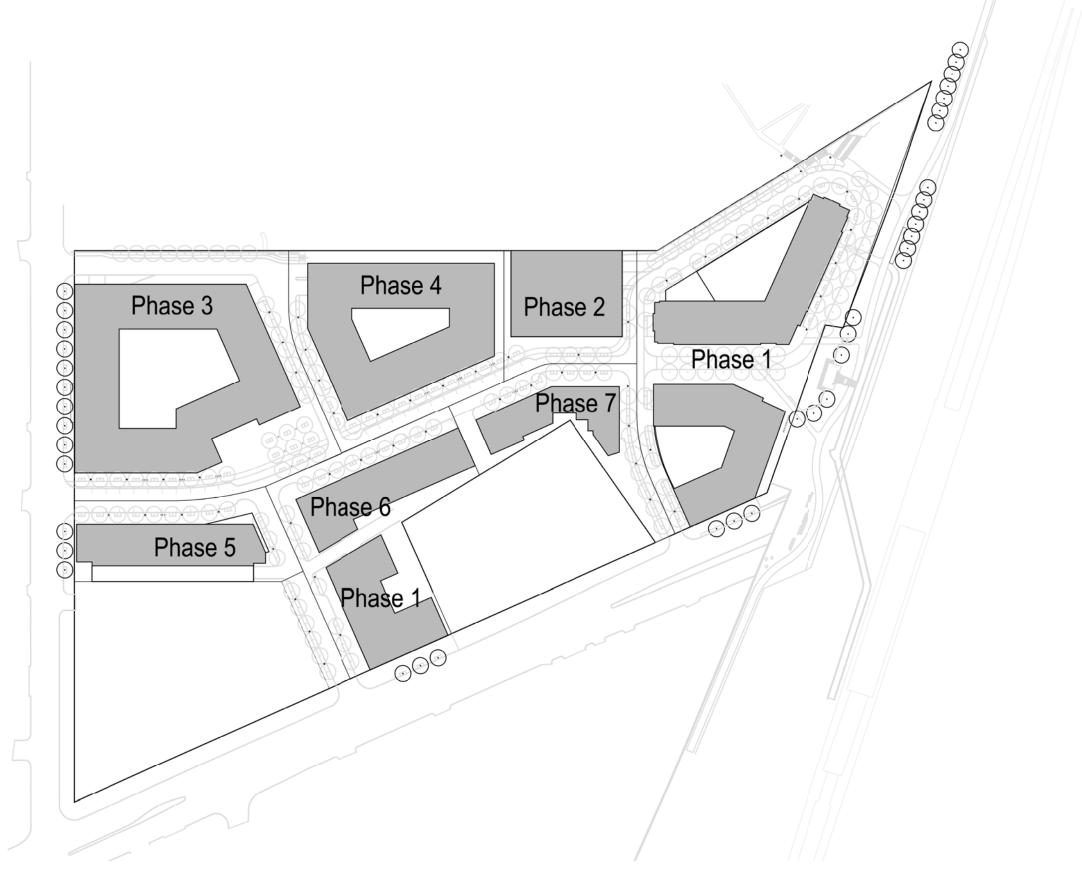




MRPIREALTY

**680 Rhode Island Ave.** | Washington, DC

February 26, 2016 | **0.24** 



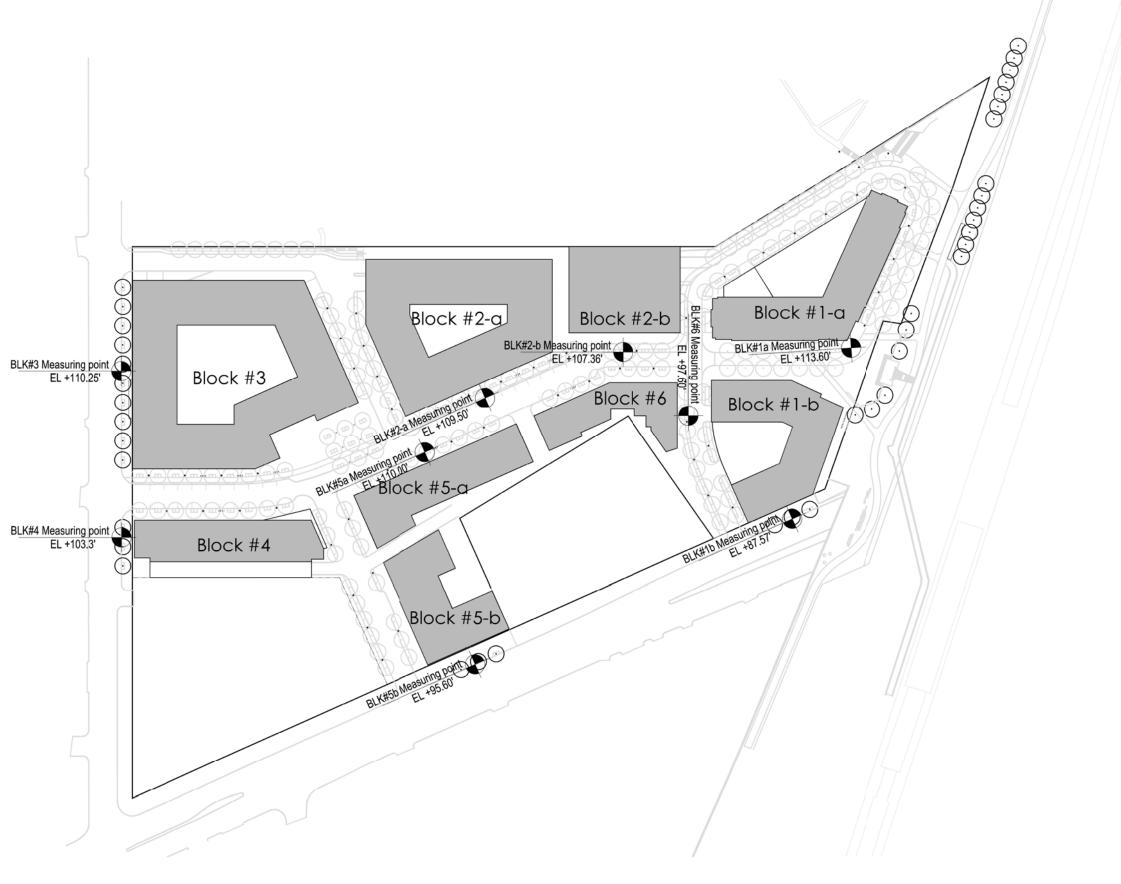
MRP | REALTY

680 Rhode Island Ave. | Washington, DC

February 26, 2016

0.30

□ot□ntia □□hasing □□□□n □□ □ān



MRPIREALTY

680 Rhode Island Ave. Washington, DC

SK+|
ARCHITECTURE

680 Rhode Island Ave. Washington, DC

February 26, 2016 0.40

## Block 1-A

Floor	Parking**	Retail	Residential SF	Gross SF.
1st***	3,397	7,400	16,796	27,593
2nd			28,076	28,076
3rd			28,076	28,076
4th			28,076	28,076
5th			28,076	28,076
6th			28,076	28,076
7th			28,076	28,076
TOTAL		7,400	185,252	196,049

## Block 1-B

Floor	Parking**	Retail	Residential SF	Gross SF.
G1		15,000		15,000
1st***	1,652	30,237	2,672	34,561
2nd			22,020	22,020
3rd			24,470	24,470
4th			24,470	24,470
5th			24,470	24,470
6th			24,470	24,470
TOTAL		45,237	122,572	169,461

## Block 5-B

Floor	Parking**	Retail	Office	Residential SF	Gross SF.
G2	26,100				0
Gl	14,493				0
1st***	14,493	5,113	2,346	4,137	26,089
2nd			20,904	0	20,904
3rd				19,434	19,434
4th				19,434	19,434
5th				19,434	19,434
6th				19,434	19,434
7th				17,220	17,220
TOTAL	14,493	5,113	23,250	99,093	141,949



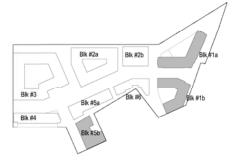
\*\*Note: Final count TBD by final design.

\*\*\*Note: Parking at 1st floor will count towards FAR



....W .....M ...................





**KEY PLAN** 

 $\mathbf{M} \mathbf{R} \mathbf{P} \mid \mathbf{R} \mathbf{E} \mathbf{A} \mathbf{L} \mathbf{T} \mathbf{Y}$ 

680 Rhode Island Ave. | Washington, DC

February 26, 2016 | 1.001

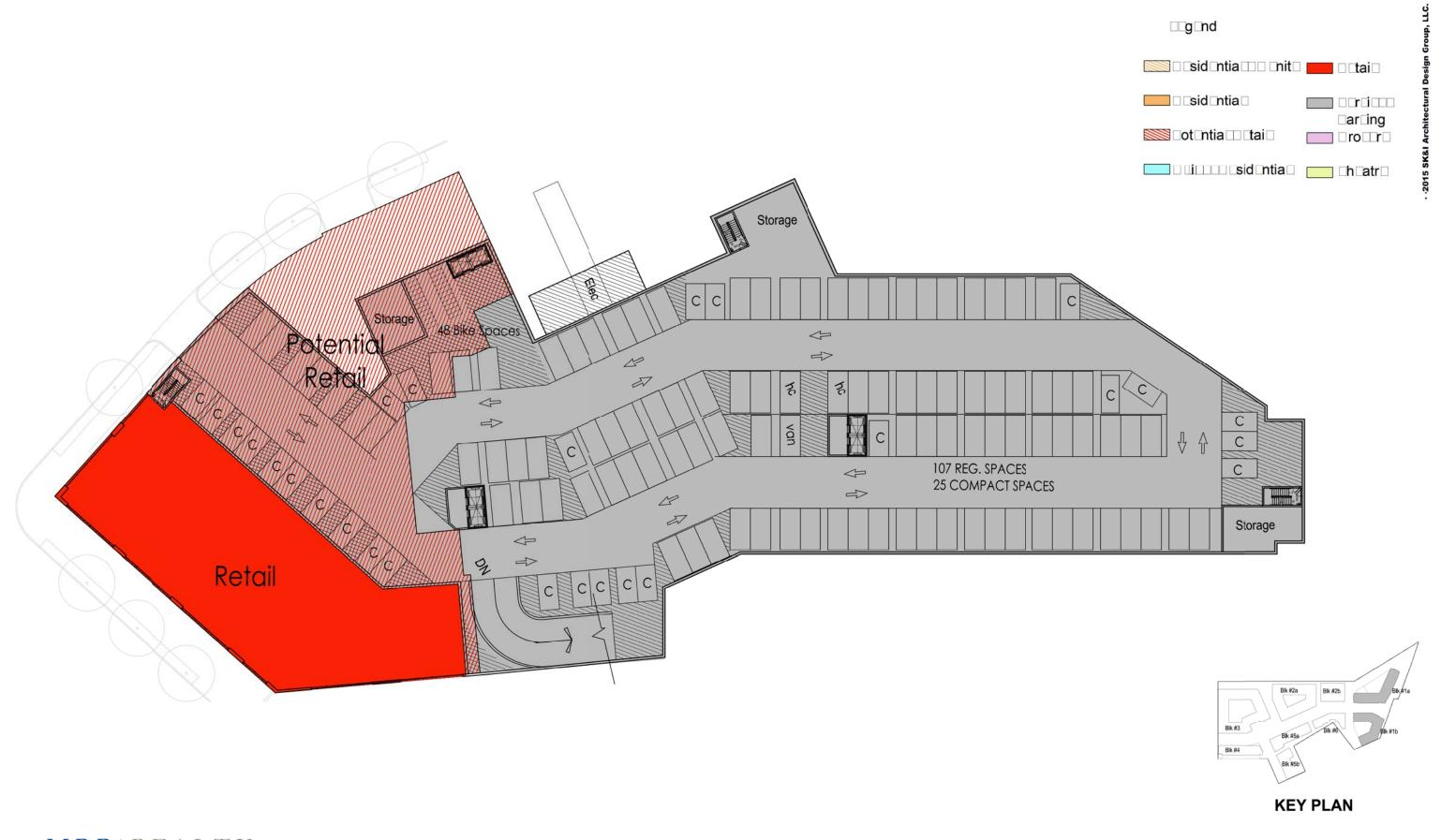
oon, oo oo Doooont Data

MRP | REALTY

680 Rhode Island Ave. | Washington, DC

February 26, 2016 | 1.101

o and oo oor oan



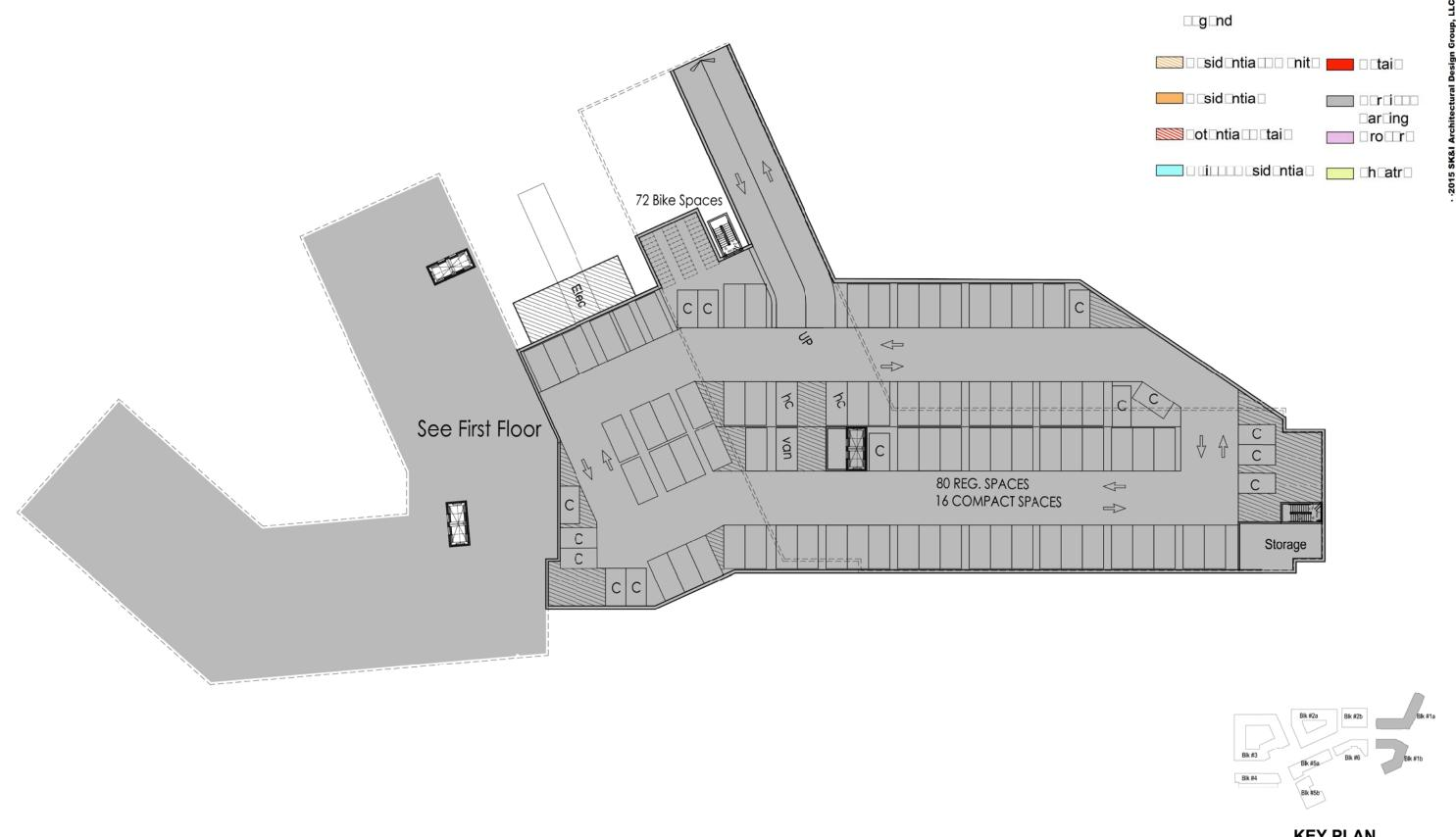
 $\mathbf{M} \mathbf{R} \mathbf{P} \mid \mathbf{R} \mathbf{E} \mathbf{A} \mathbf{L} \mathbf{T} \mathbf{Y}$ 

680 Rhode Island Ave. | Washington, DC

February 26, 2016 | **1.102** 

□o□□□ and □□□□oor□an





MRP|REALTY 680 Rhode Island Ave. | Washington, DC February 26, 2016 | 1.103 □o□□□ and □□□□oor□an SK+I

