

BIRD'S EYE VIEW



SOUTHEAST CORNER VIEW



PROPOSED AERIAL VIEW

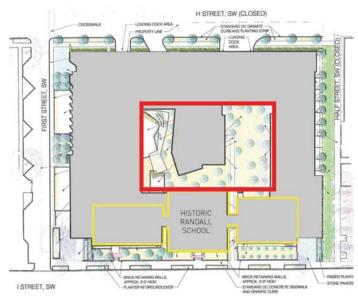


ORIGINAL SUBMISSION



REVISED SUBMISSION

MASSING STUDIES



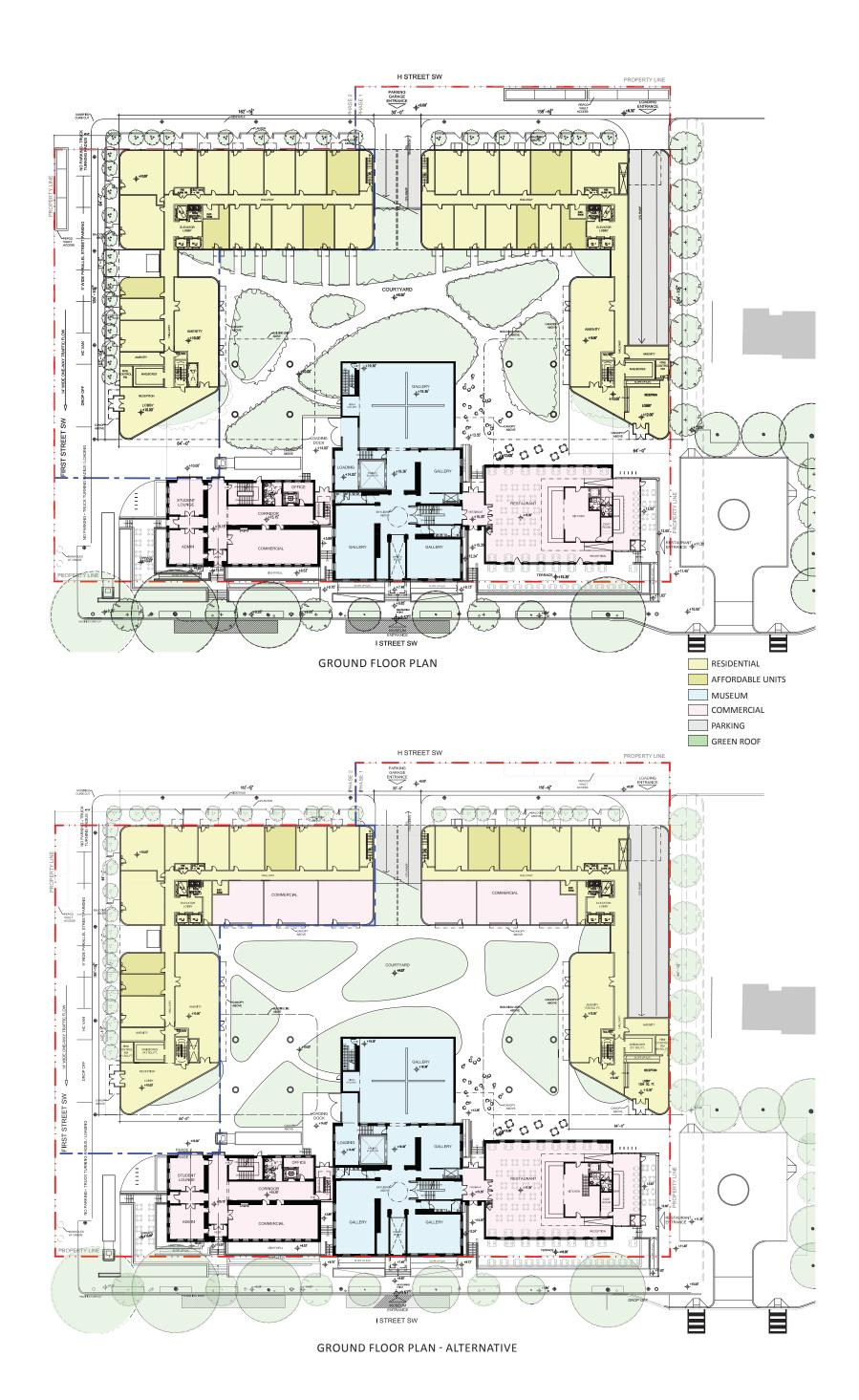
2007 APPROVED PUD

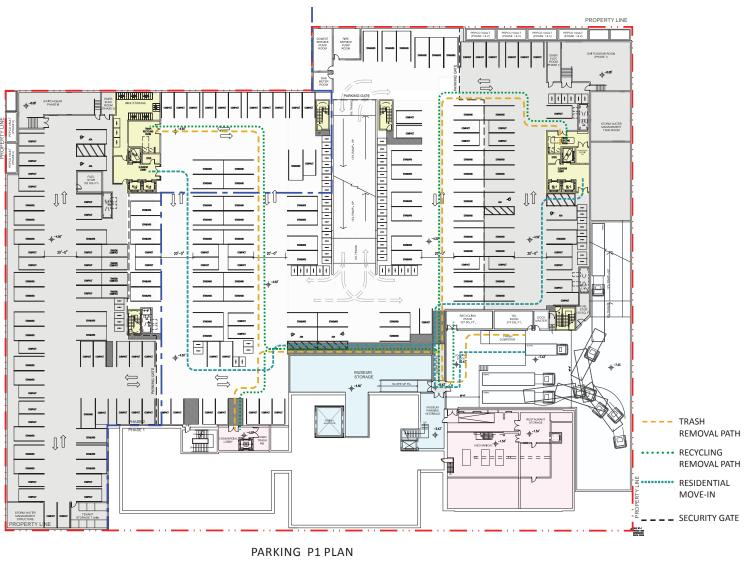


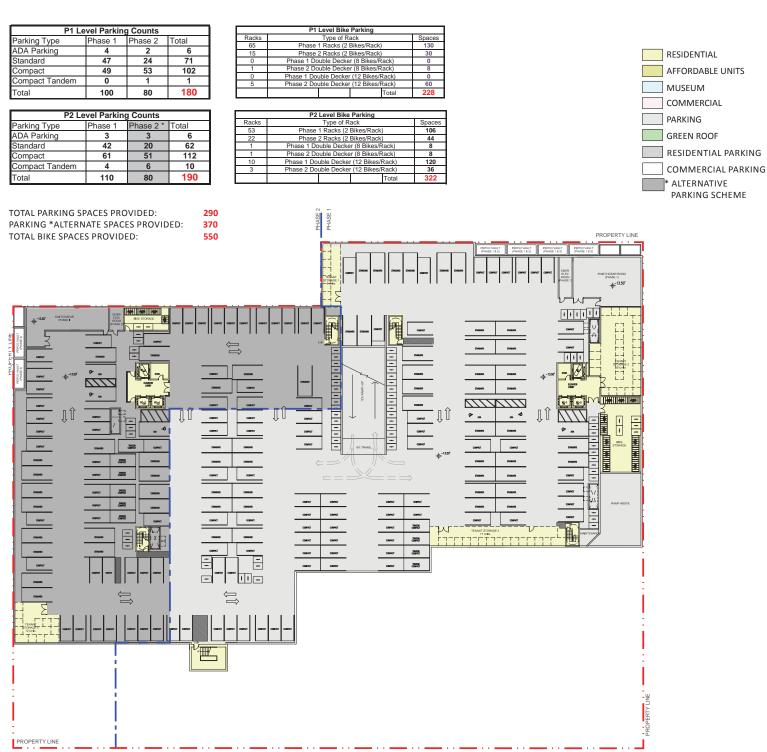
CURRENT PROPOSED PUD

BUILDING FOOTPRINT COMPARISON

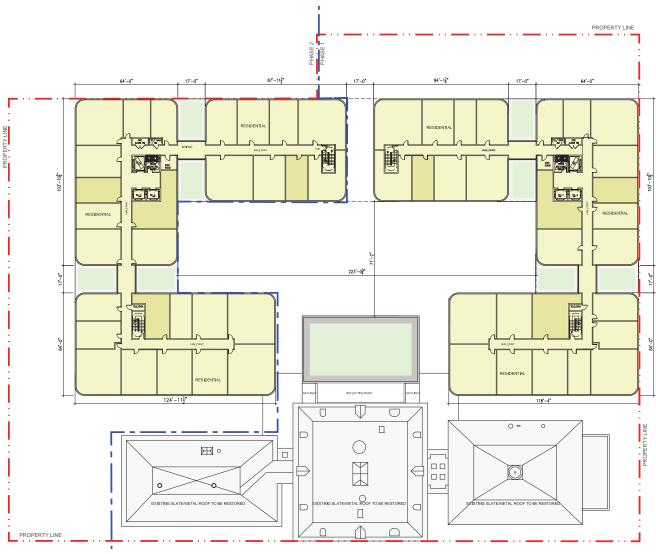






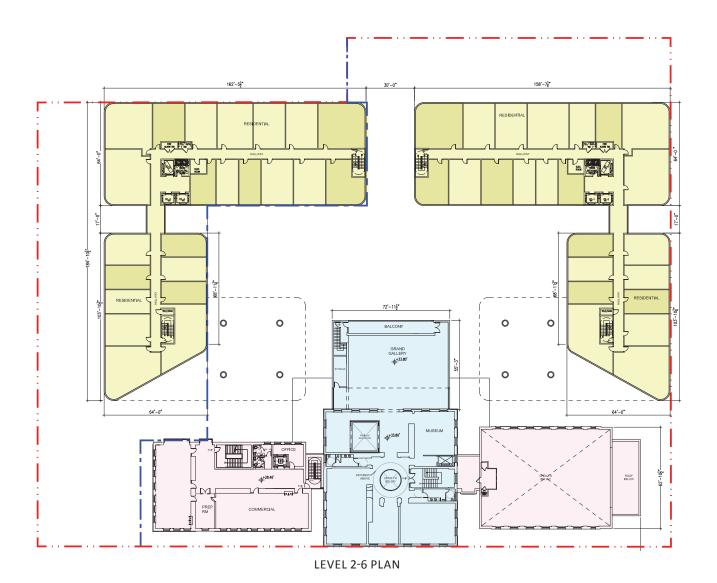


PARKING P2 PLAN



LEVEL 7-12 PLAN





Beyer Blinder Belle



PENTHOUSE ELEVATION



776.3 Where a court is provided for a building or portion of a building devoted to residential uses, at any elevation in the court, the width of court shall be a minimum of four inches per foot (4 in./ft.) of height, measured from the lowest level of the court to that elevation; provided, that in no case shall the width of court be less than fifteen feet (15 ft.).

Open Ct Req Width: 4 in x 55 ft = 18.33 ft Provided = 17 ft RELIEF REQUESTED: 1.33 ft

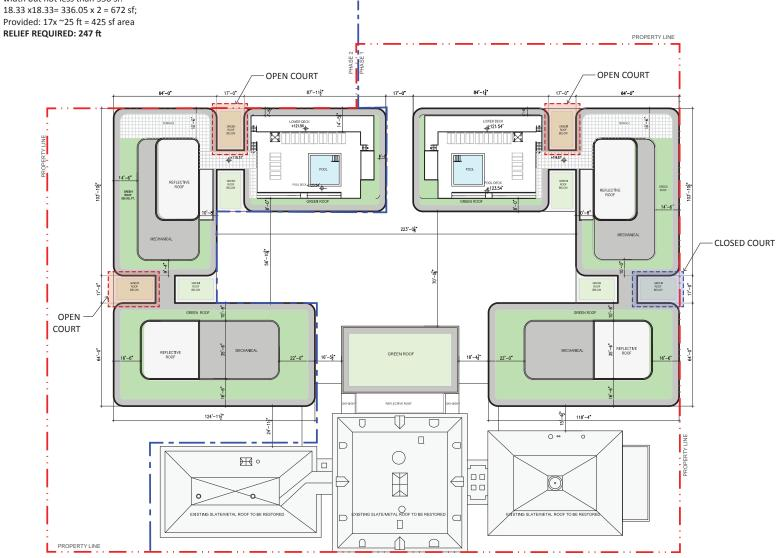
Closed Ct Req Area:

Twice the square of the required width but not less than 350 sf: 18.33 x18.33= 336.05 x 2 = 672 sf; Provided: $17x \sim 25$ ft = 425 sf area

776.4 In the case of a closed court for a building or portion of a building devoted to residential uses, the minimum area shall be at least twice the square of the width of court based upon the height of court, but not less than three hundred fifty square feet (350

Court, closed - a court surrounded on all sides by the exterior walls of a building, or by exterior walls of a building and side or rear lot lines, or by alley lines where the alley is less than ten feet (10 ft.) in

Proposed Green Roof Area	
Total Roof Area	40,507
Green Roof Area	13,115
Green Roof Percentage of Total Roof Area:	32%
MUSEI COMM	1ERCIAL
PARKII	NG
GREEN	ROOF



MECHANICAL PENTHOUSE PLAN



SOUTH ELEVATION







EAST ELEVATION



NORTH ELEVATION




VIEW FROM NORTHWEST CORNER



VIEW FROM RANDALL POOL



CENTRAL BUILDING - PROPOSED SOUTH ELEVATION



CENTRAL BUILDING SOUTH ELEVATION - ORIGINAL DRAWING (1905)



CENTRAL BUILDING - EXISTING ELEVATION



DETAIL AT MUSEUM CONNECTOR



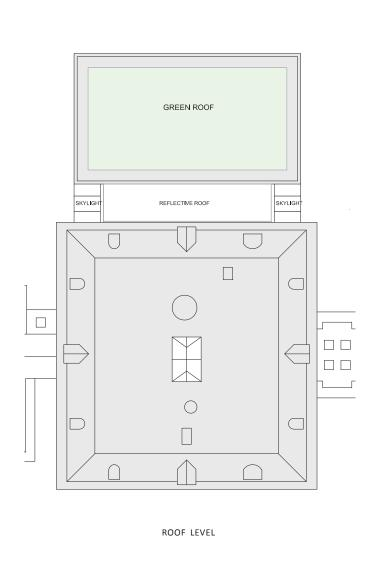
EAST COURTYARD ENTRANCE VIEW

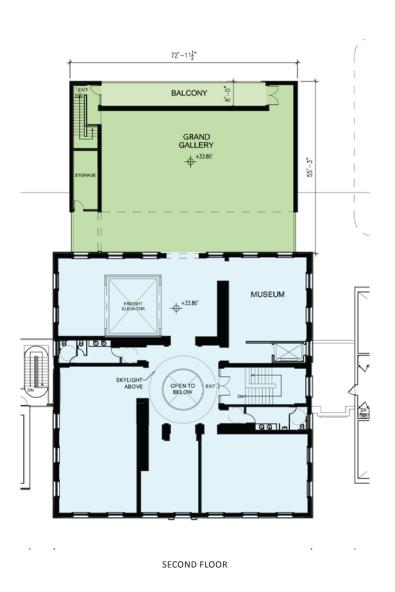


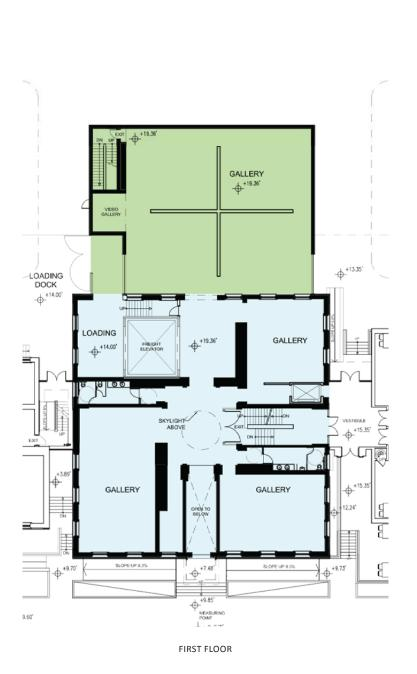
PROPOSED SECTION

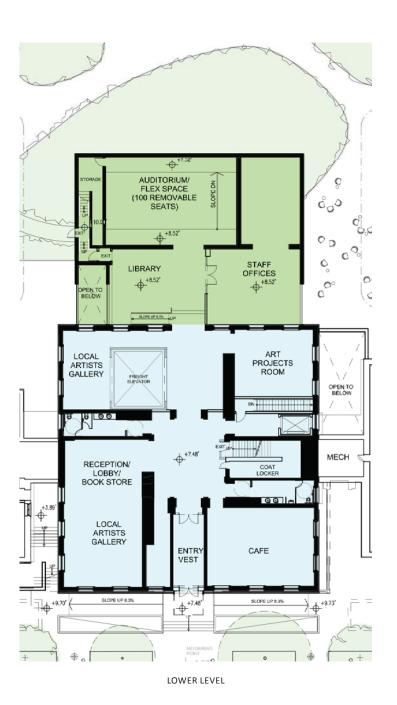


CENTRAL BUILDING - MUSEUM SECTION









CURRENT MUSEUM PLANS



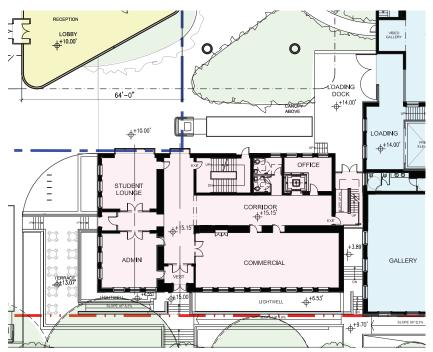
PROPOSED LANDSCAPE TREATMENT AT I STREET



PROPOSED EAST WING BUILDING



WEST WING - NORTHWEST CORNER VIEW



WEST WING FLOOR PLAN



LOADING DOCK AT MUSEUM



WEST COURTYARD ENTRANCE VIEW AT DAY




WEST COURTYARD ENTRANCE VIEW AT NIGHT



COURTYARD VIEW



ALTERNATE GROUND FLOOR PLAN - COMMERCIAL STOREFRONTS



MUSEUM ADDITION MATERIAL PALETTE



RESIDENTIAL BUILDING MATERIAL PALETTE