

GENERAL NOTES:

1.) ALL ITEMS AND MATERIALS REMOVED SHALL BE DISPOSED OF, UNLESS OTHERWISE NOTED.

NO WORK IN THIS AREA

2.) WHERE EXTERIOR WINDOWS/DOORS ARE REMOVED, COVER

TEMPORARILY WITH PLYWOOD. 3.) DUST PARTITIONS ARE TO BE BUILT TO COORDINATE WITH WORK,

4.) ALL EXISTING FLOOR/FURNITURE/WALLS SHALL BE PROTECTED. 5.) PLUMBING FIXTURES, WINDOWS, DOORS, ETC. SHALL BE DONATED TO 'HABITAT FOR HUMANITY' OR EQUAL. CONTRACTOR IS

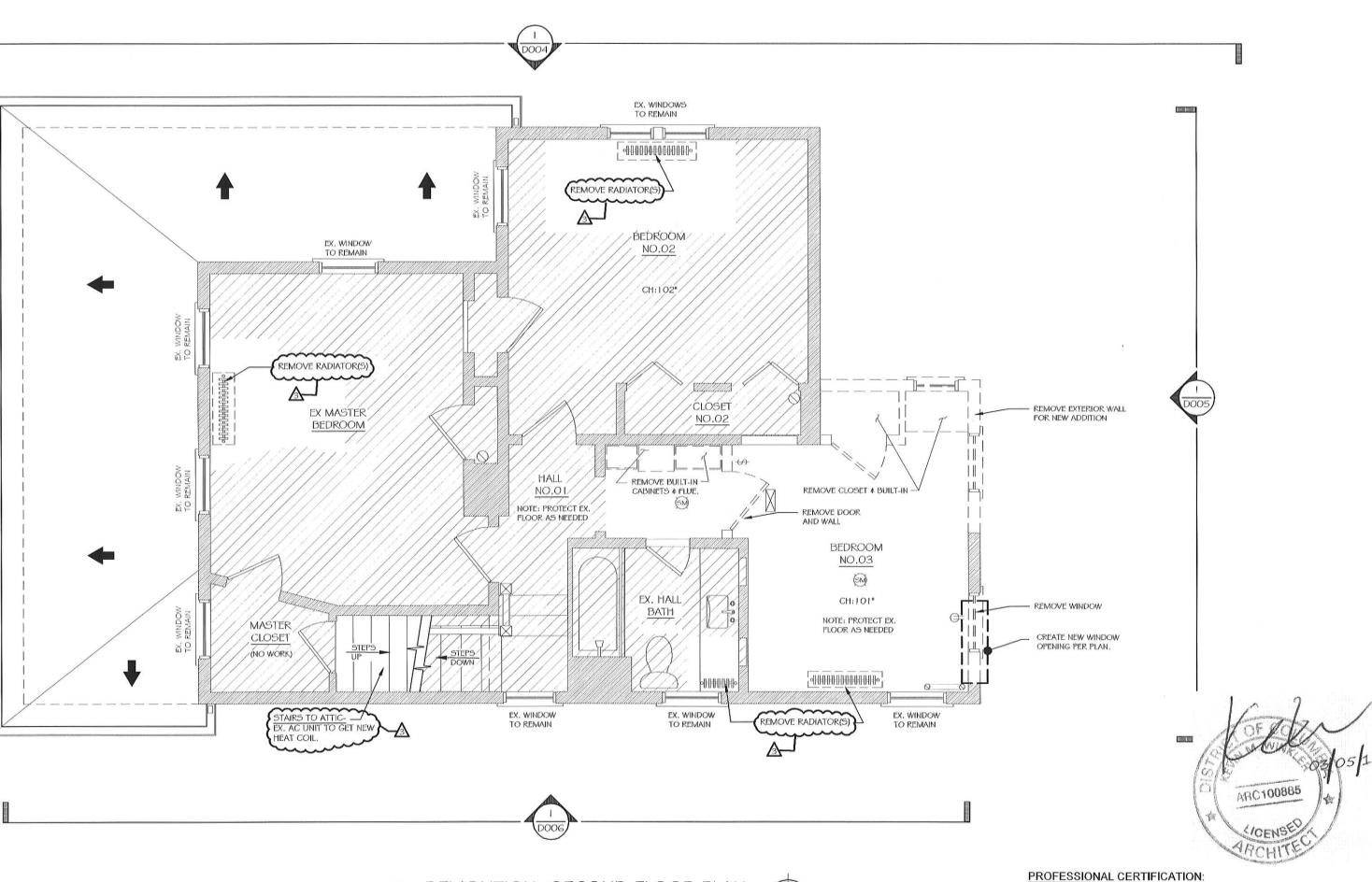
TO ARRANGE PICK UP. G.) ELECTRICAL, MECHANICAL, AND PLUMBING CONTRACTOR SHALL VERIFY ALL EXISTING CONDITIONS WITH PROPOSED PLANS BEFORE

WORK BEGINS. 7.) CONTRACTOR IS TO COORDINATE REMOVAL PLANS WITH ARCHITECTURAL AND STRUCTURAL PLANS. IF ANY QUESTIONS ARISE CONTRACTOR SHALL CONTACT SALTBOX.

STRUCTURAL DEMOLITION NOTES:

1.) INSTALL TEMPORARY SHORING FOR THE EXISTING STRUCTURE THAT IS TO REMAIN BEFORE DEMOLITION PROCEEDS, THE SHORING SHALL BRACE THE EXISTING STRUCTURE AGAINST BOTH VERTICAL AND LATERAL LOADS.

2.) DEMOLITION SHALL TAKE PLACE FROM THE ROOF DOWN WHEN APPLICABLE. THE EXISTING STRUCTURE SHOULD BE SAW CUT AT ALL JOINTS BEFORE ANY IMPACT DEMOLITION TAKES PLACE.



RI	EVISION
A	09.08.17
2	02.28.18
<u> (3</u>	03.05.18

CONSTRUCTION Ш

ARCHITECTURE 1624 TAYLOR STREET, NW WASHINGTON, D.C. 20001

AS

CHANLETT RESIDENCE 4400 ALBEMARLE STR WASHINGTON DC 2 GDEN

DEMOLITION-SECOND FLOOR PLAN

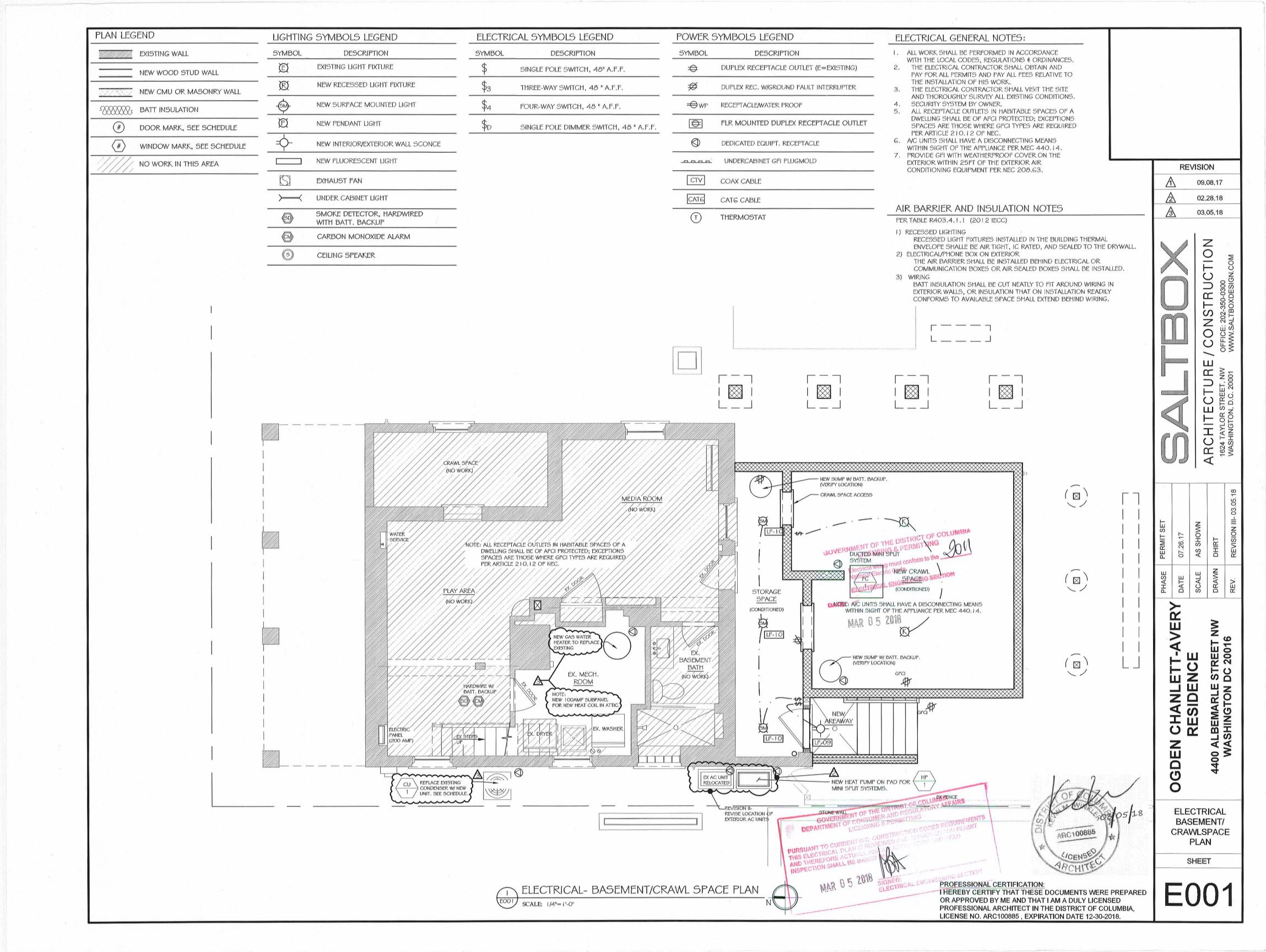
0

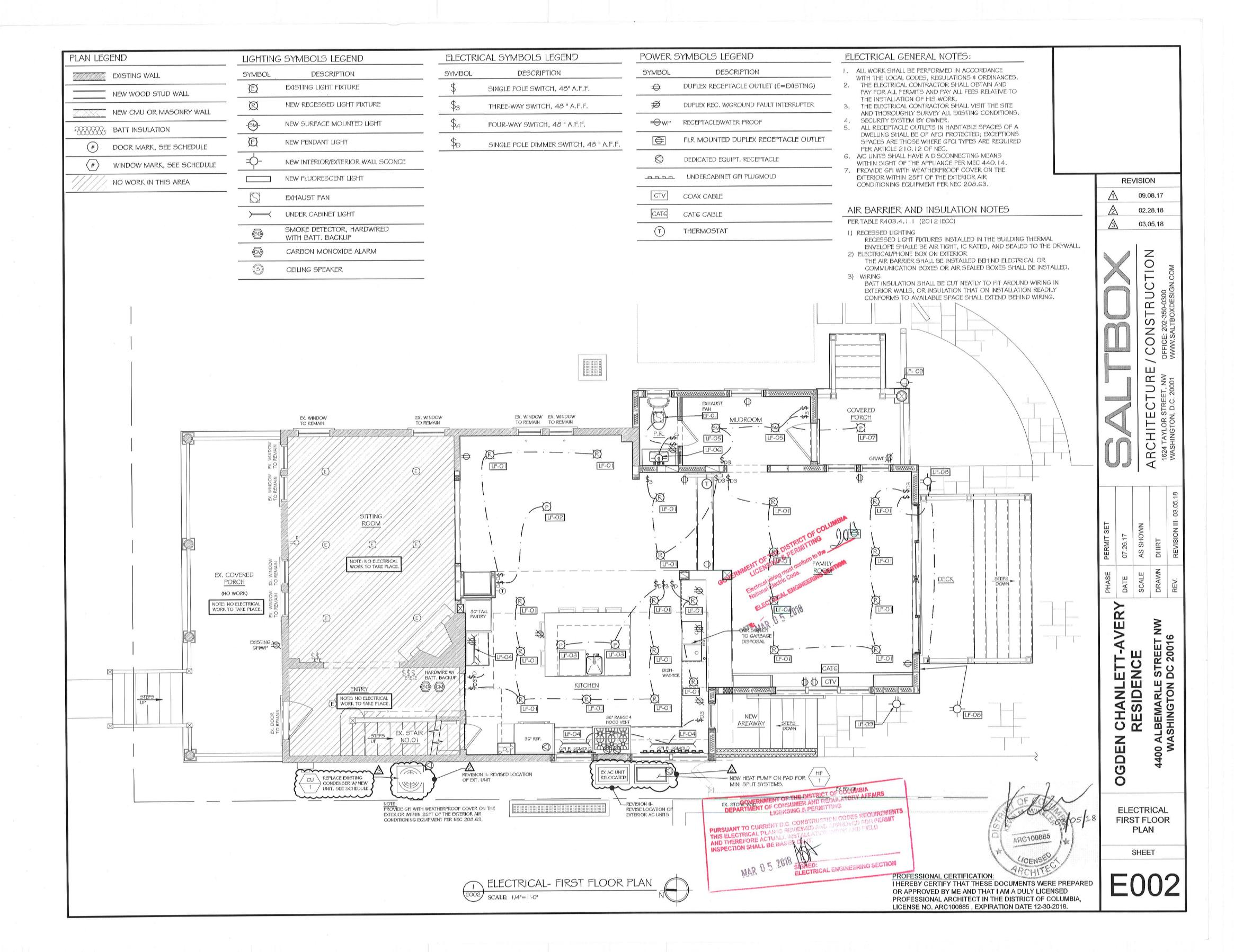
SHEET

EXHIBIT NO.25A2

DEMOLITION- SECOND FLOOR PLAN SCALE: 1/4"=1'-0"

I HEREBY CERTIFY THAT THESE DOCUMENTS WERE PREPARED OR APPROVED BY ME AND THAT I AM A DULY LICENSED PROFESSIONAL ARCHITECT IN THE DISTRICT OF COLUMBIA, LICENSE NO. ARC100885, EXPIRATION DATE 12-30-2018.





AN LEG	END	LIGHTING	G SYMBOLS LEGEND	ELEC
	EXISTING WALL	SYMBOL	DESCRIPTION	SYMB
	NEW WOOD STUD WALL		EXISTING LIGHT FIXTURE	\$
7000	NEW CMU OR MASONRY WALL	- ®	NEW RECESSED LIGHT FIXTURE	\$3
	BATT INSULATION	_ - -∳}-	NEW SURFACE MOUNTED LIGHT	\$4
#)	DOOR MARK, SEE SCHEDULE	- D	NEW PENDANT LIGHT	\$ _D
<u>(#)</u>	WINDOW MARK, SEE SCHEDULE	- +-	NEW INTERIOR/EXTERIOR WALL SCONCE	
1///	NO WORK IN THIS AREA		NEW FLUORESCENT LIGHT	
1111		<u> </u>	EXHAUST FAN	
		>	UNDER CABINET LIGHT	
		(5D)	SMOKE DETECTOR, HARDWIRED WITH BATT. BACKUP	
			CARBON MONOXIDE ALARM	
		(5)	CEILING SPEAKER	
		-		
				100

ELECTRI	CAL SYMBOLS LEGEND	POW
SYMBOL	DESCRIPTION	SYMB
\$	SINGLE POLE SWITCH, 48" A.F.F.	+
\$3	THREE-WAY SWITCH, 48 " A.F.F.	Ø
\$4	FOUR-WAY SWITCH, 48 " A.F.F.	-
\$p	SINGLE POLE DIMMER SWITCH, 48 " A.F.F.	\ominus
	the part against which the contract of	
		CT
		CAT

POWER S	SYMBOLS LEGEND
SYMBOL	DESCRIPTION
\Rightarrow	DUPLEX RECEPTACLE OUTLET (E=EXISTING)
Ø	DUPLEX REC. W/GROUND FAULT INTERRUPTER
₩P	RECEPTACLEWATER PROOF
\oplus	FLR MOUNTED DUPLEX RECEPTACLE OUTLET
	DEDICATED EQUIPT. RECEPTACLE
	UNDERCABINET GFI PLUGMOLD
CTV	COAX CABLE
CATG	CATG CABLE
T	THERMOSTAT

ELECTRICAL GENERAL NOTES:

- 1. ALL WORK SHALL BE PERFORMED IN ACCORDANCE
- WITH THE LOCAL CODES, REGULATIONS & ORDINANCES. 2. THE ELECTRICAL CONTRACTOR SHALL OBTAIN AND PAY FOR ALL PERMITS AND PAY ALL FEES RELATIVE TO THE INSTALLATION OF HIS WORK.
- THE ELECTRICAL CONTRACTOR SHALL VISIT THE SITE AND THOROUGHLY SURVEY ALL EXISTING CONDITIONS. SECURITY SYSTEM BY OWNER.
- ALL RECEPTACLE OUTLETS IN HABITABLE SPACES OF A DWELLING SHALL BE OF AFCI PROTECTED; EXCEPTIONS SPACES ARE THOSE WHERE GFCI TYPES ARE REQUIRED PER ARTICLE 210.12 OF NEC.
- 6. A/C UNITS SHALL HAVE A DISCONNECTING MEANS WITHIN SIGHT OF THE APPLIANCE PER MEC 440.14.
- 7. PROVIDE GFI WITH WEATHERPROOF COVER ON THE EXTERIOR WITHIN 25FT OF THE EXTERIOR AIR CONDITIONING EQUIPMENT PER NEC 208.63.

AIR BARRIER AND INSULATION NOTES

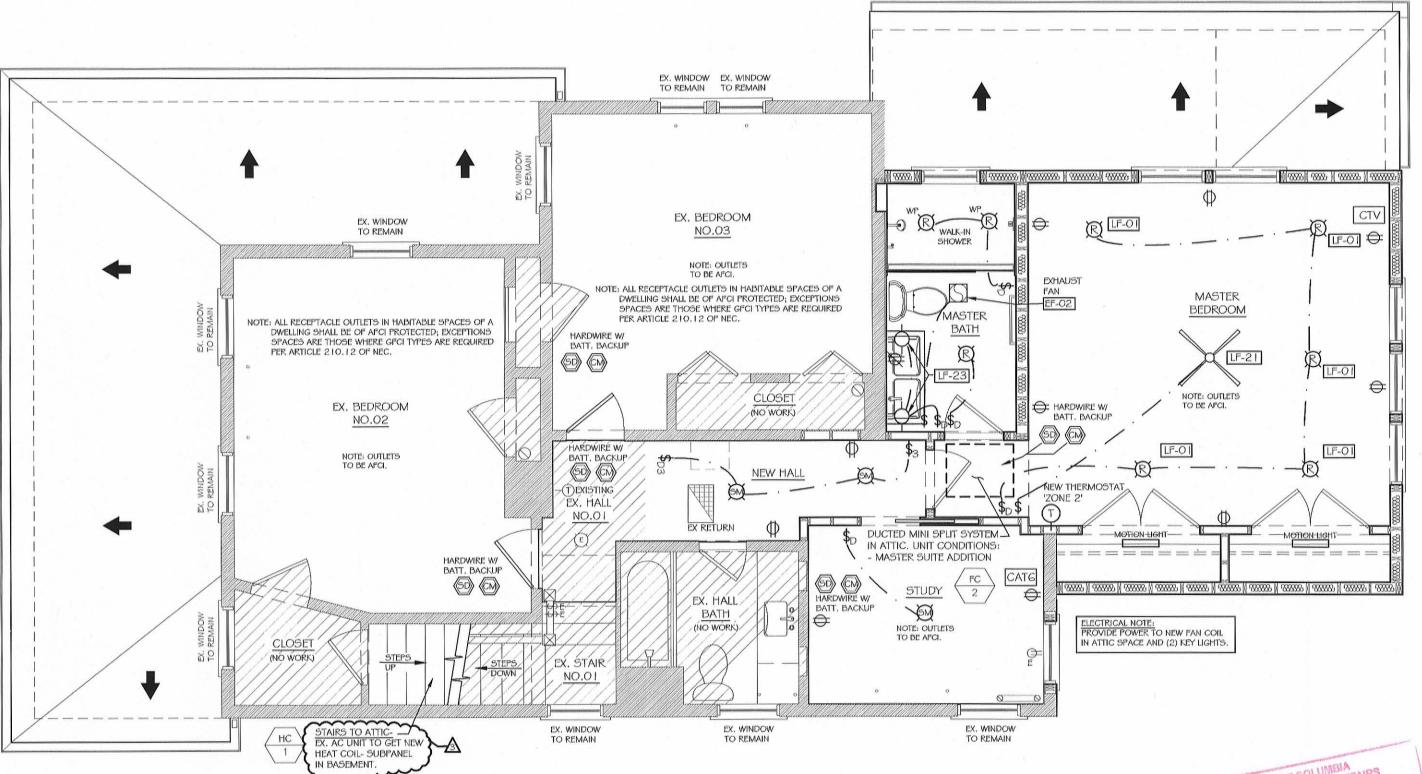
PER TABLE R403.4.1.1 (2012 IECC)

- RECESSED LIGHTING RECESSED LIGHT FIXTURES INSTALLED IN THE BUILDING THERMAL
- 2) ELECTRICAL/PHONE BOX ON EXTERIOR THE AIR BARRIER SHALL BE INSTALLED BEHIND ELECTRICAL OR

CONFORMS TO AVAILABLE SPACE SHALL EXTEND BEHIND WIRING.

ENVELOPE SHALLE BE AIR TIGHT, IC RATED, AND SEALED TO THE DRYWALL.

COMMUNICATION BOXES OR AIR SEALED BOXES SHALL BE INSTALLED. BATT INSULATION SHALL BE CUT NEATLY TO FIT AROUND WIRING IN EXTERIOR WALLS, OR INSULATION THAT ON INSTALLATION READILY



ELECTRICAL- SECOND FLOOR PLAN



ARC100885 COENS

PROFESSIONAL CERTIFICATION:
I HEREBY CERTIFY THAT THESE DOCUMENTS WERE PREPARED OR APPROVED BY ME AND THAT I AM A DULY LICENSED PROFESSIONAL ARCHITECT IN THE DISTRICT OF COLUMBIA, LICENSE NO. ARC100885, EXPIRATION DATE 12-30-2018.

09.08.17 02.28.18 03.05.18

REVISION

CONSTRUCTION ш

UR ARCHITECT

DRAWN DATE

-AVER 4400 ALBEMARLE STF WASHINGTON DC 2 OGDEN CHANLET RESIDEN

ELECTRICAL SECOND FLOOR PLAN

SHEET

						El	ectrica	al Pane	l Sche	dule (I	Existin	g)			
Χ	Fully Rated	Se	ries Rated		Bus: 120/	240		Х	lso. (Gnd. Bı	us	10 3 Wire	: 200 Amp	Main C.B. 200 Amp	
Load	Circuit Descrption		tion	CONN	Circ	uit Bre	aker	PH	Circuit Breaker			CONN			Loa
Туре			KVA	Amp	Pole	СКТ		СКТ	Pole	Amp	KVA	Ci	rcuit Descrption	Тур	
		A/C			30		1	А	2	50					
	7,70				30		3	В	4	50			Range		
A/C Unit			30		5	Α	6	30			Dryer				
	7,40 01110			30		7	В	8	30			Diyei			
	Heat				15		9	А	10	20				Kitchen GFCI	
	Garbage Disposal				15		11	В	12	20				AC	
			osal		20		13	Α	14	20			Ва	asement Outlets	
	Dish	Dishwasher Receptacles/Lights Ref.			20		15	В	16	40				Bath GFCI	
	Recepta				20		17	Α	18	20				AC	
					20		19	В	20	40				Bath GFCI	
	Receptacles/Lights Receptacles/Lights Rec. Bedroom		ghts		15		21	Α	22	15			Re	ceptacles/Lights	
			Receptacles/Lights		15		23	В	24	15			W	ashing Machine	
			m		20		25	А	26	15			Re	ceptacles/Lights	
Subpanel					50		27	В	28	30			В	asement Lights	
	341	paner			50		29	Α	30	30			S	moke detectors	

Room	Callout	Fixture Type	Manufacturer	Model#	Qty	Lamp	Color	Comments
First Floor								
Throughout	LF-01	Recessed Lights	Lightolier	2005	per plan	LED	White	3-3/4" LV (Allow : \$15 pe LED bulb
Dining Room	LF-02	Pendant	TBS		1	LED	N N N	
V 1	LF-03	Pendant	TBS		2	LED		
Kitchen	LF-04	Jndercabinet Lights	TBS		1	LED		
Mudroom	LF-05	Surface Mount	TBS		2	LED		
Powder Room	LF-06	Sconce	TBS		1	LED		
Covered Porch	LF-07	Ext. Surface Mount	TBS		1			
Rear Deck	LF-08	Exterior Sconce	TBS		2	LED		
Exterior	LF-09	Exterior Floods	TBS		2			
Areaway	LF-10	Surface Mount	TBS		3	LED	***	
Second Floor								
Master Bedroom	LF-01	Recessed Lights	Lightolier	2005	per plan	LED	White	3-3/4" LV (Allow : \$15 po LED bulb
New Hall & Laundry	LF-20	Surface Mount	TBS		- 3	LED		Allow \$150/each
Master Bedroom	LF-21	Ceiling Fan/Light	TBS		1	LED		Allow \$250
Master Closet	LF-22	Surface Mount	TBS		2	LED		Allow \$75/each
Master Bath	LF-23	Sconce	TBS		2	LED	200 000 000	Allow \$150/each
Exterior	LF-24	Flood w/ motion	TBS		2			Allow \$100/each

	~~~		•	•			Ele	ectrica	l Subp	anel S	chedu	le (NE)	W)		_
Х	Fully Rated		Series Rated		Bus	: 120/2	240		Х	Iso. (	3nd. B	us		Subpanel 100 A	mp
.oad	Circuit Descrption		CONN Cir		Circ	Circuit Breaker		PH	Circ	Circuit Breaker		CONN	Circuit Deseration		
уре			KVA	4	Amp	Pole	СКТ		CKT	Pole	Amp	KVA	Circuit Descrption		
	New HVAC				3 <u>20</u>	20 2		Α	2	90 (	15		Kitchen Lights		
			1101/11/10		20		10	3	В	4	940 /	20		Kitchen GFCI	
								5	Α	6	30				
								7	В	8	90				
								9	А	10	20				
								11	В	12	300		v v		
								13	А	14	30			The state of the s	
								15	В	16	40	A Property lies and the last of the last o	E DISTRICT C	F COLUMBIA HATORY AFFAIRS	
								17	A	180	EFAMILE ENT OF	CONSUL CONSUL	NER AND REG O & PERMITTI	NG PROLUBEMENTS	
								19	В	20	200	ICENSII	ONSTRUCTIO	N CODES RECORDERSIN	
meNB	Board Notes: Pr	ovide	ARC Fault Cir	cuit Br	eake	ers per	code.		PURSI	ANTTO	CURRE!	N IS FIEN	NEWED AND IV	NG N CODES REGUIREMENTS N CODES REGUIREMENTS PROVED FOR PERMIT PORT AND FIELD	

ARC100885

(CENE)

PROFESSIONAL CERTIFICATION:
I HEREBY CERTIFY THAT THESE DOCUMENTS WERE PREPARED
OR APPROVED BY ME AND THAT I AM A DULY LICENSED
PROFESSIONAL ARCHITECT IN THE DISTRICT OF COLUMBIA,

LICENSE NO. ARC100885, EXPIRATION DATE 12-30-2018.

THASE PERMIT SET

CGDEN CHANLETT-AVERY

BY SCALE

SCALE

AS SHOWN

A400 ALBEMARLE STREET NW

DRAWN

REVISION

09.08.17

02,28,18

ARCHITECTURE / CONSTRUCTION 1624 TAYLOR STREET, NW OFFICE: 202-350-0300 WASHINGTON, D.C. 20001 WWW.SALTBOXDESIGN.COM

