# **EXHIBIT D**



# 925 5TH STREET HOTEL

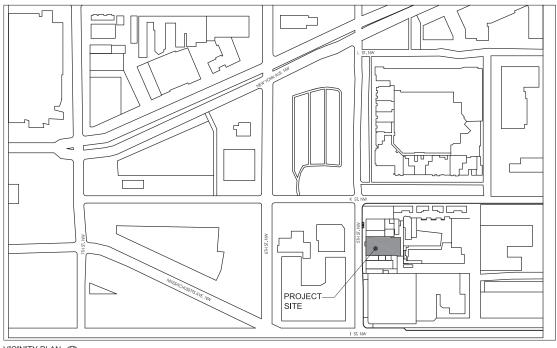
# DC ZONING BOARD OF ADJUSTMENT DRAWING SET

ADDRESS | 925 5TH STREET, N.W., WASHINGTON D.C. 20001

OWNER | KLINE OPERATIONS

ARCHITECT | FILLAT + ARCHITECTURE





VICINITY PLAN 1" = 200'-0"

	SHEET LIST		
SHEET#	SHEET NAME	SHEET#	SHEET NAME
SHEET   A000	COVER SHEET	SHEET   A014	MECHANICAL MEZZANINE PENTHOUSE PLAN
SHEET   A001	PROJECT INFORMATION	SHEET   A015	BUILDING SECTION 1-1
SHEET   A002	DESIGN MODEL FROM NORTH WEST VANTAGE	SHEET   A016	BUILDING SECTION 2-2
SHEET   A003	DESIGN MODEL FROM SOUTH WEST VANTAGE	SHEET   A017	WEST ELEVATION
SHEET   A004	LOCATION PLAN	SHEET   A018	EAST ELEVATION
SHEET   A005	RESIDENTIAL MAP PLAN	SHEET   A019	NORTH ELEVATION
SHEET   A006	SITE PHOTOS	SHEET   A020	SOUTH ELEVATION
SHEET   A007	SITE PLAN - LOT ONLY	SHEET   A021	DESIGN MODEL VIEW 1
SHEET   A008	SITE PLAN - PROPOSED & DATA TABLE	SHEET   A022	DESIGN MODEL VIEW 2
SHEET   A009	CELLAR PLAN	SHEET   A023	DESIGN MODEL VIEW 3
SHEET   A010	GROUND FLOOR PLAN	SHEET   A024	DESIGN MODEL VIEW 4
SHEET   A011	2ND FLOOR PLAN	SHEET   A025	DESIGN MODEL VIEW 5
SHEET   A012	3RD - 11TH FLOOR PLAN	SHEET   A026	DESIGN MODEL VIEW 6
SHEET   A013	PENTHOUSE PLAN	SHEET   A027	DESIGN MODEL VIEW 7

### **ZONING & DATA SUMMARY**

Premises Address Council Member 925 5th St. NW Charles Allen

Square/Suffix/Lot ANC 0516 827, 828, 829, 833 6E

Zoning District ANC Chairperson D-4-R Marge Maceda

Ward SMD Ward 6 6E05

6,639 SF (Per Civil Survey & City Record) Site Area:

FAR Proposed: FAR 9.8 = 65,125 SF Proposed Gross Square Footage:

Ground Floor 6,607 SF 2nd Floor 3,960 SF - 8 ROOMS 3rd Floor 6,062 SF - 16 ROOMS 4th Floor 6,062 SF - 16 ROOMS 5th Floor 6,062 SF - 16 ROOMS 6th Floor 6,062 SF - 16 ROOMS 7th Floor 6,062 SF - 16 ROOMS 8th Floor 6,062 SF - 16 ROOMS 9th Floor 6,062 SF - 16 ROOMS 6,062 SF - 16 ROOMS 10th Floor 6,062 SF - 16 ROOMS

TOTAL GSF 65,125 SF - 152 ROOMS

11th Floor

**BUILDING CATEGORY** REQUIREMENT PROVIDED

100 ft (no taller than the width of Maximum Height

the street right of way, plus 20 ft)

Front Build To (ft) 75% within 4 feet of build-to line, to a

hieght of 15 ft

Rear Yard Setback (ft) 0' See Subtitle | Chapter 210

Court 2" per 1' height, 4' minimum 6'-2"

Maximum Floor Area Ratio 3.5 + 36,405 SF Purchased Credits 9.8 FAR

0.2 = 1,655 SF 1,668 SF Green Area Ratio

Design Requirements See Subtitle | Chapter 603 Complies

Loading 2 Berth 1 x 20' Wide Berth

PROJECT INFORMATION

SCALE:

DATE: 01.26.2018

100' + 20' Penthouse

Complies



SHEET | A002

© Copyright 2016. FILLAT + ARCHITECTURE All rights reserved.

DESIGN RENDERING - FROM WEST VANTAGE

SCALE: NTS

DATE: 01.26.2018

ARCHITECTURE




VIEW FROM K STREET (PEDESTRIAN HEIGHT)

925 5TH ST. HOTEL

DESIGN RENDERING - FROM NORTHWEST VANTAGE

SCALE: NTS

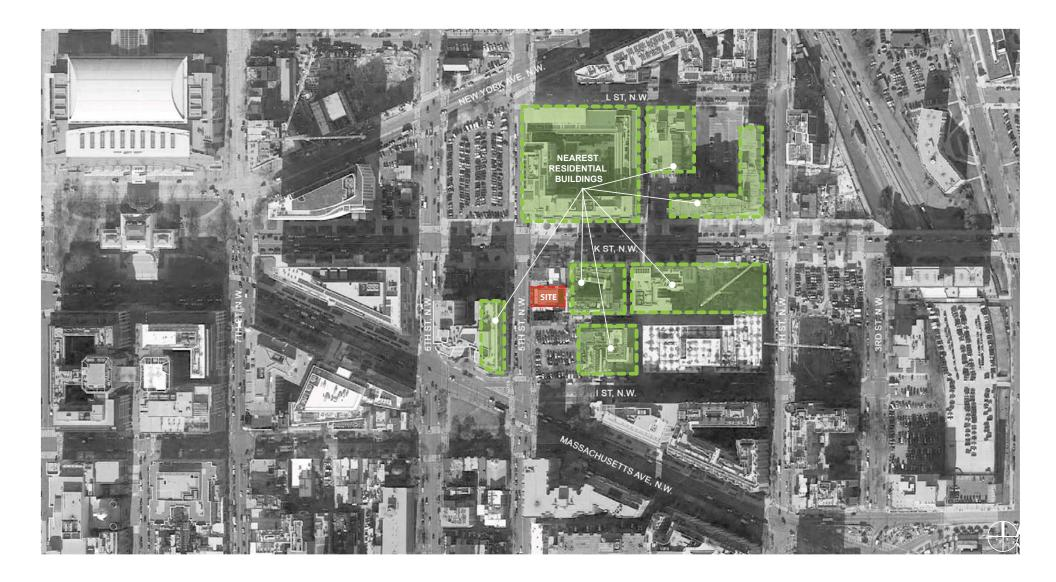




925 5TH ST. HOTEL SHEET| A004

LOCATION PLAN

SCALE: NTS



SCALE: NTS

DATE: 01.26.2018 ARCHITECTURE







VIEW SOUTH DOWN 5TH STREET

VIEW FROM 501 K STREET

VIEW NORTH DOWN 5TH STREET





ADJACENT HISTORIC BUILDING VIEW FROM 5TH STREET

EXISTING BRICK FACADE



REMOVAL OF EXISTING BRICK WALL & BAY PROJECTION DUE TO LACK OF HISTORIC INTEGRITY

REMAINDER OF HISTORIC FACADE TO BE REFURBISHED TO RESTORE ORIGINAL CHARACTER



EXISTING BRICK FACADE



VIEW DOWN 5TH STREET

SITE PHOTOS

SCALE: NTS DATE: 01.26.2018



ZONING AREA SUMMARY **BUILDING PROGRAM** CELLAR 6,607 GROUND 6,607 SF 2ND FLOOR 3.960 SF - 9 KEYS 6,062 SF - 16 KEYS 3RD FLOOR 6,062 SF - 16 KEYS 4TH FLOOR 6,062 SF - 16 KEYS 5TH FLOOR **6TH FLOOR** 6,062 SF - 16 KEYS 7TH FLOOR 6,062 SF - 16 KEYS 6,062 SF - 16 KEYS 8TH FLOOR 9TH FLOOR 6,062 SF - 16 KEYS 10TH FLOOR 6,062 SF - 16 KEYS 6,062 SF - 16 KEYS 11TH FLOOR 3,628 SF PENTHOUSE TOTAL AREA: 65,125 SF ((EXCLUDING CELLAR, PENTHOUSE) FAR: 9.8 SITE AREA 6,639 SF (BASED ON THE CIVIL SURVEY & CITY RECORD) TOTAL GUEST ROOMS: 152 ROOMS

GROSS BUILDING AREA: 75,360 SF (INCLUDING CELLAR, PENTHOUSE)

ADJACENT BUILDING PROPERTY LINE TO TO LOADING ADJACENT BUILDING **EXISTING** LOT ADJACENT BUILDING SIDEWALK

5TH ST. NW



SCALE: 1" = 20'-0" DATE: 01.26.2018

SITE PLAN - EXISTING LOT

**BUILDING PROGRAM** ZONING AREA SUMMARY 6,607 CELLAR GROUND 6,607 SF 2ND FLOOR 3.960 SF - 9 KEYS 3RD FLOOR 6,062 SF - 16 KEYS 4TH FLOOR 6,062 SF - 16 KEYS 6,062 SF - 16 KEYS 5TH FLOOR 6TH FLOOR 6,062 SF - 16 KEYS 7TH FLOOR 6,062 SF - 16 KEYS 8TH FLOOR 6,062 SF - 16 KEYS 9TH FLOOR 6,062 SF - 16 KEYS 10TH FLOOR 6,062 SF - 16 KEYS 11TH FLOOR 6,062 SF - 16 KEYS PENTHOUSE 3,628 SF TOTAL AREA: 65,125 SF ((EXCLUDING CELLAR, PENTHOUSE) FAR: 9.8 SITE AREA 6,639 SF (BASED ON THE CIVIL SURVEY & CITY RECORD)

TOTAL GUEST ROOMS : 152\*ROOMS

GROSS BUILDING AREA: 75,360 SF (INCLUDING CELLAR, PENTHOUSE)

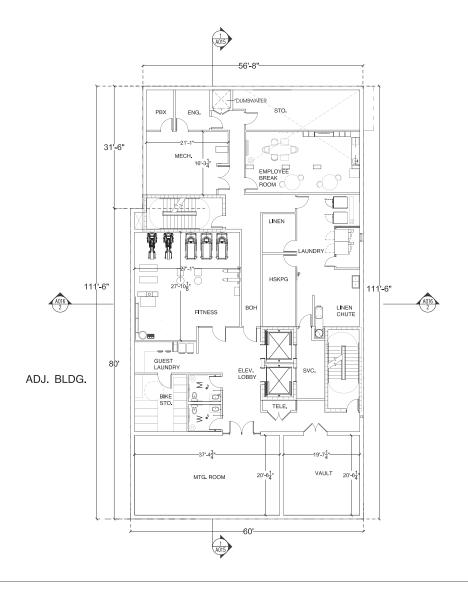
\*SUBJECT TO FLEXIBILITY OF FINAL DESIGN

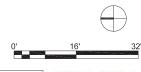


925 5TH ST. HOTEL SHEET I A008

SITE PLAN & AREA SUMMARY

SCALE: 1" = 20'-0" DATE: 01.26.2018 FILLAT +

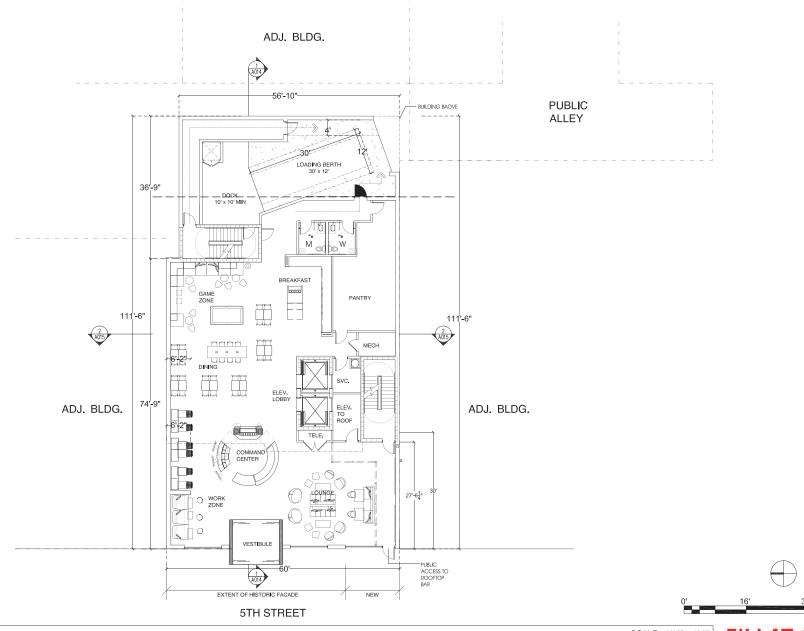




925 5TH ST. HOTEL SHEET LA009

CELLAR PLAN



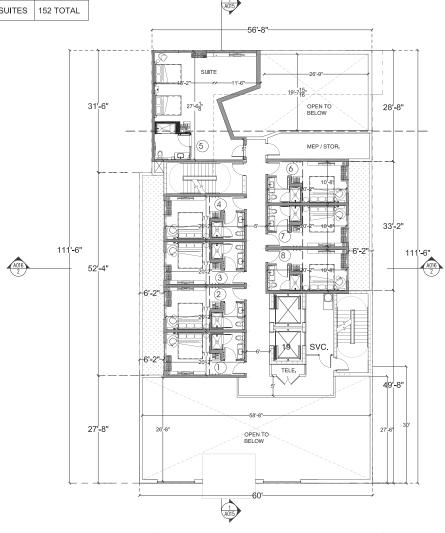


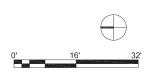
925 5TH ST. HOTEL SHEET I A010

GROUND FLOOR PLAN



	ROOM MIX SUMMARY							
LEVEL	KING	DQ	ADA	SUITE	TOTAL			
LEVEL 2	7 ROOMS	0 ROOMS	0 ROOMS	1 ROOMS	8 ROOMS			
TYPICAL x 9 FLOORS	14 ROOMS 108 ROOMS	2 ROOMS 18 ROOMS	2 ROOMS 18 ROOMS	0 ROOMS 0 ROOMS	16 ROOMS 144 ROOMS			
TOTAL	116 ROOMS	18 ROOMS	18 ADA	1 SUITES	152 TOTAL			
		1						



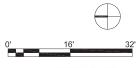


5TH & K HOTEL SHEET I A011

2ND FLOOR PLAN (9 KEYS/FLOOR)



	<u>!</u>	COOM MIX S	DOWNALL			
LEVEL	KING	DQ	ADA	SUITE	TOTAL	
LEVEL 2	7 ROOMS	0 ROOMS	0 ROOMS	1 ROOMS	8 ROOMS	
TYPICAL x 9 FLOORS	14 ROOMS 108 ROOMS		2 ROOMS 18 ROOMS	0 ROOMS 0 ROOMS	16 ROOMS 144 ROOMS	NO.5
TOTAL	116 ROOMS	18 ROOMS	18 ADA	1 SUITES	152 TOTAL	56'-8"
				A016 2	111'-6"	56-8"  31-6"  28-8"  28-8"  33-2"  52-4"  60-2"  49-3"



925 5TH ST. HOTEL SHEET I A012 3RD - 11TH FLOOR PLAN (16 KEYS/FLOOR)

SCALE: 1/16" = 1'-0" DATE: 01.26.2018



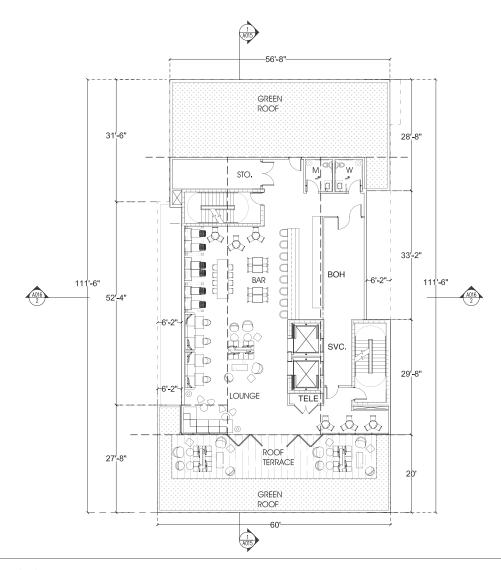
ROOM MIX SUMMARY

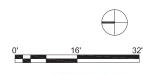
## PENTHOUSE AREA SUMMARY

HABITABLE SPACE: 3,048 SF MECHANICAL: 55 SF CIRCULATION/EGRESS: 588 SF

GREEN ROOF: 1,668 SF

NOTE: PENTHOUSE INTENDED FOR PUBLIC ASSEMBLY USE

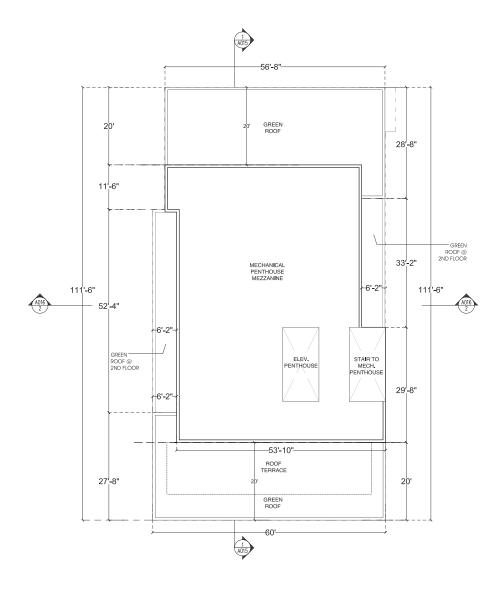




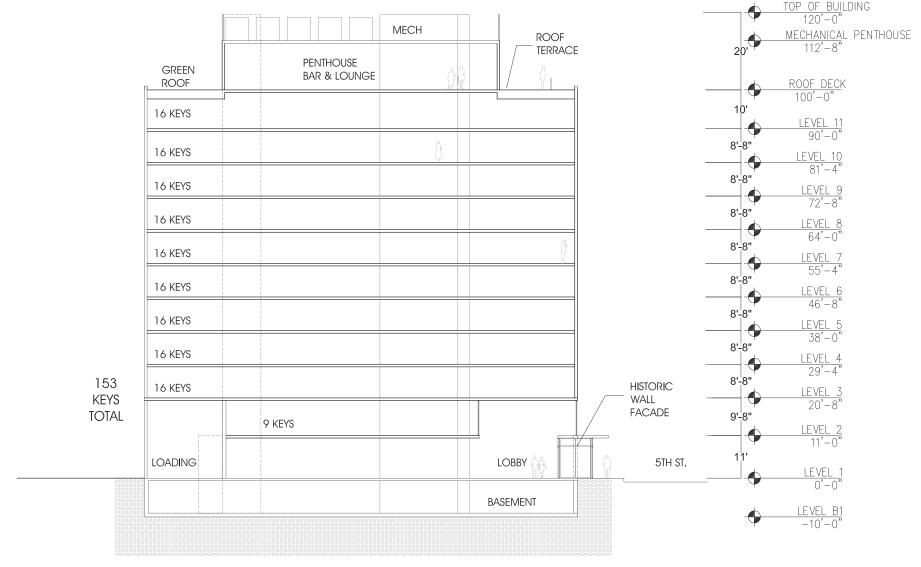
925 5TH ST. HOTEL SHEET LA013

PENTHOUSE PLAN





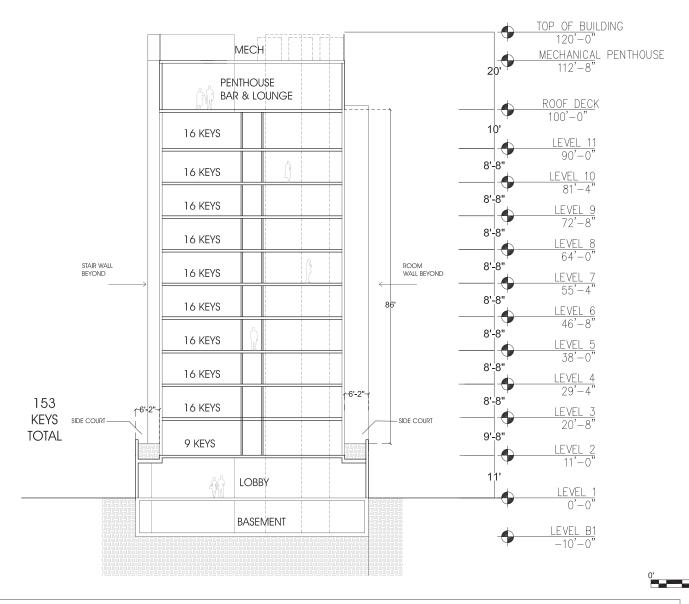




0' 16' 32

925 5TH ST. HOTEL SHEET I A015 **BUILDING SECTION 1-1** 





925 5TH ST. HOTE SHEET I A016 SCALE: 1/16" = 1'-0" DATE: 01.26.2018 FILLAT +



925 5TH ST. HOTEL SHEET | A017

WEST ELEVATION

SCALE: 1/16"=1'-0"





**EAST ELEVATION** 

SCALE: 1/16" = 1'-0"

