# **EXHIBIT A**



## 923-927 5TH STREET HOTEL

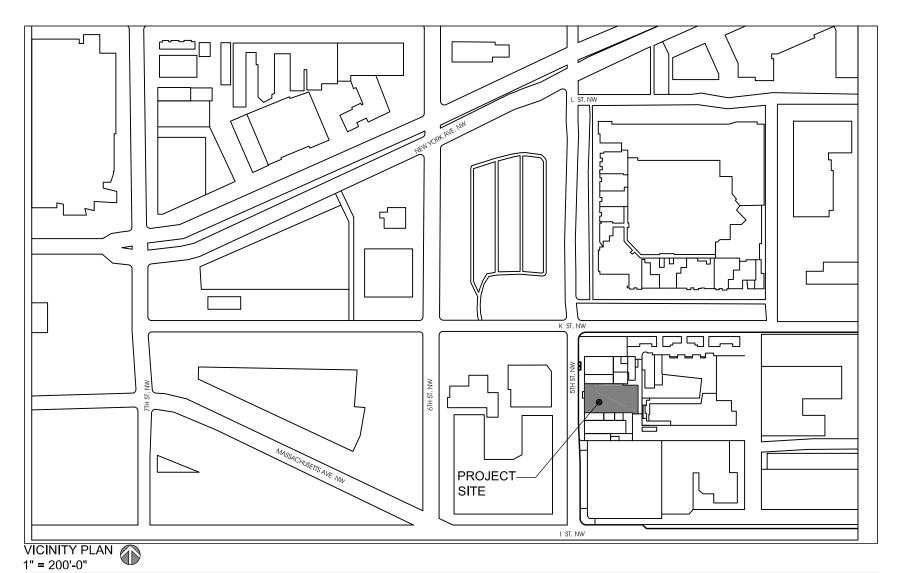
May 2, 2018 Updated Plan Set

ADDRESS | 923-927 5TH STREET, N.W., WASHINGTON D.C. 20001

OWNER | KLINE OPERATIONS

ARCHITECT | FILLAT + ARCHITECTURE





SHEET LIST						
SHEET#	SHEET NAME	SHEET # SHEET NAME				
SHEET   A000	COVER SHEET	SHEET   A018	MECHANICAL MEZZANINE PENTHOUSE PLAN			
SHEET   A001	PROJECT INFORMATION	SHEET   A019	BUILDING SECTION 1-1			
SHEET   A002	DESIGN MODEL FROM WEST VANTAGE	SHEET   A020	BUILDING SECTION 2-2			
SHEET   A003	DESIGN MODEL FROM NORTH WEST VANTAGE	SHEET   A021	WEST ELEVATION			
SHEET   A004	LOCATION PLAN	SHEET   A022	EAST ELEVATION			
SHEET   A005	RESIDENTIAL MAP PLAN	SHEET   A023	NORTH ELEVATION			
SHEET   A006	SITE PHOTOS	SHEET   A024	SOUTH ELEVATION			
SHEET   A007	HISTORIC FACADE	SHEET   A025	DESIGN MODEL VIEW 1			
SHEET   A008	HISTORIC FACADE & EXISTING CONDITIONS 1	SHEET   A026	DESIGN MODEL VIEW 2			
SHEET   A009	HISTORIC FACADE & EXISTING CONDITIONS 1	SHEET   A027	DESIGN MODEL VIEW 3			
SHEET   A010	HISTORIC FACADE & EXISTING CONDITIONS 1	SHEET   A028	DESIGN MODEL VIEW 4			
SHEET   A011	SITE PLAN - LOT ONLY	SHEET   A029	DESIGN MODEL VIEW 5			
SHEET   A012	SITE PLAN - PROPOSED	SHEET   A030	DESIGN MODEL VIEW 6			
SHEET   A013	CELLAR PLAN					
SHEET   A014	GROUND FLOOR PLAN					
SHEET   A015	2ND FLOOR PLAN					
SHEET   A016	3RD - 11TH FLOOR PLAN					
SHEET   A017	PENTHOUSE PLAN					

#### **ZONING & DATA SUMMARY**

Premises Address Council Member 923-927 5th St. NW Charles Allen

 Square/Suffix/Lot
 ANC

 0516 827, 828, 829, 833
 6E

Zoning DIstrict ANC Chairperson
D-4-R Alex Marriot

Ward SMD Ward 6 6E05

Site Area: 6,638 SF (Per Civil Survey & City Record)

FAR Proposed: FAR 9.93 = 65,884 SF Proposed Gross Square Footage:

Ground Floor 6,452 SF 2nd Floor 4,064 SF - 8 ROOMS 3rd Floor 6,152 SF - 16 ROOMS 4th Floor 6,152 SF - 16 ROOMS 5th Floor 6,152 SF - 16 ROOMS 6th Floor 6,152 SF - 16 ROOMS 6,152 SF - 16 ROOMS 7th Floor 8th Floor 6,152 SF - 16 ROOMS 9th Floor 6,152 SF - 16 ROOMS 10th Floor 6,152 SF - 16 ROOMS 11th Floor 6,152 SF - 16 ROOMS

TOTAL GSF 65,884 SF - 152 ROOMS (EXCLUDING CELLAR, PENTHOUSE)
\*SUBJECT TO FLEXIBILITY OF FINAL DESIGN

BUILDING CATEGORY REQUIREMENT PROVIDED

Maximum Height 100 ft (no taller than the width of the street right of way, plus 20 ft) 99' + 20' Penthouse

Front Build To (ft) 75% within 4 feet of build-to line, to a Complies

height of 15 ft

Rear Yard Setback (ft) 20 feet 1.5 Feet

Court 2" per 1' height; 4' minimum 5'-0"

Maximum Floor Area Ratio 3.5 + 36,405 SF Credits 9.93 FAR

Green Area Ratio 0.2 = 1,655 SF 2,137 SF

Design Requirements See Subtitle | Chapter 603 Complies

Loading 2 Berths 1 Compliant Berth

923-927 5TH ST. HOTEL SHEET I A001 SCALE:





VIEW FROM 5TH STREET (60' HEIGHT)

923-927 5TH ST. HOTEL

DATE: 05.02.2018

SCALE: NTS






VIEW FROM K STREET (15'HEIGHT)

923-927 5TH ST. HOTEL SHEET | A003 SCALE: NTS






923-927 5TH ST. HOTEL SHEET A004

SCALE: NTS



923-927 5TH ST. HOTEL SHEET I A005





VIEW SOUTH DOWN 5TH STREET

VIEW FROM 501 K STREET

**VIEW NORTH UP 5TH STREET** 







ADJACENT HISTORIC BUILDINGS VIEW FROM 5TH STREET

REMAINDER OF HISTORIC FACADE TO
BE REFURBISHED TO RESTORE
ORIGINAL CHARACTER.
BAY WINDOW TO BE RESTORED
AS NEW STOREFRONT.

REMOVAL OF EXISTING BRICK WALL DUE TO LACK OF HISTORIC INTEGRITY





**EXISTING BRICK FACADES** 



VIEW UP 5TH STREET

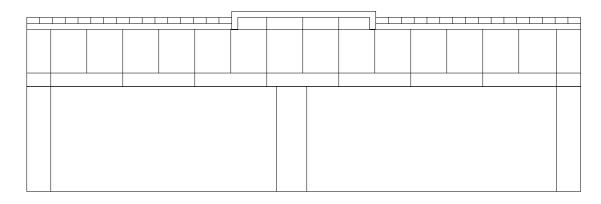
**EXISTING BRICK FACADES** 

923-927 5TH ST. HOTEL SHEET | A006

SITE PHOTOS

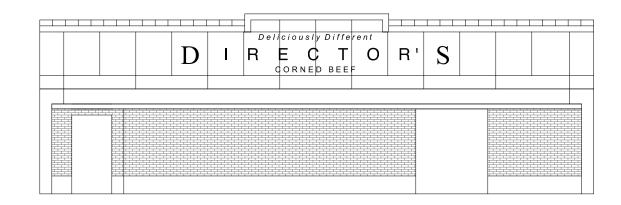
SCALE: NTS



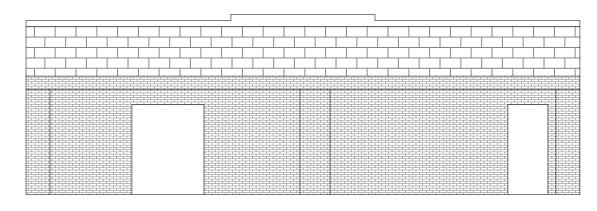


#### STRUCTURE ELEVATION

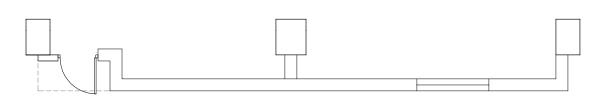
#### STRUCTURE ELEVATION



WEST ELEVATION



**INSIDE ELEVATION** 



PLAN
















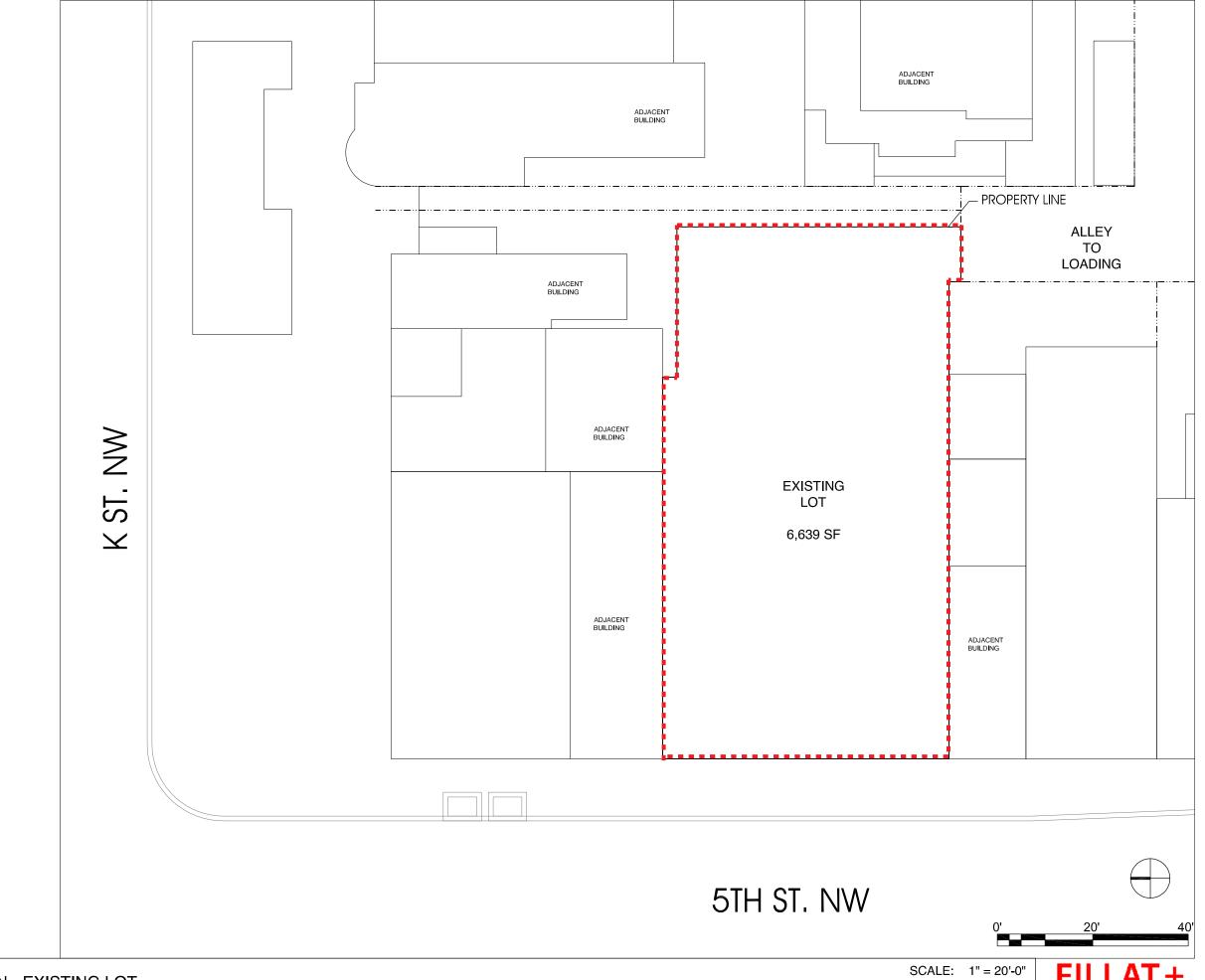


SCALE: 1/16" = 1'-0"

### HISTORIC FACADE WITH CONCRETE PANELS ON EXTERIOR

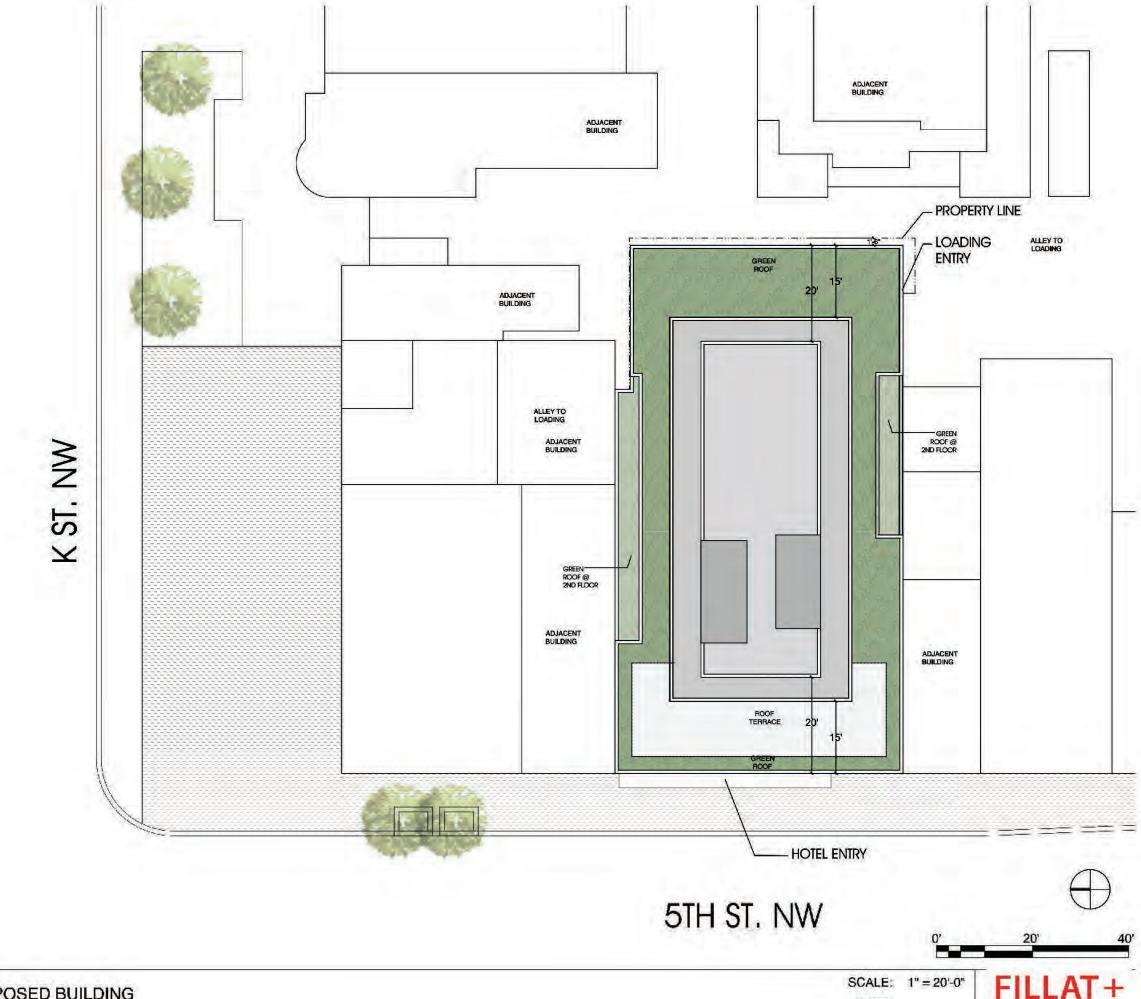


SCALE: 1/16" = 1'-0"

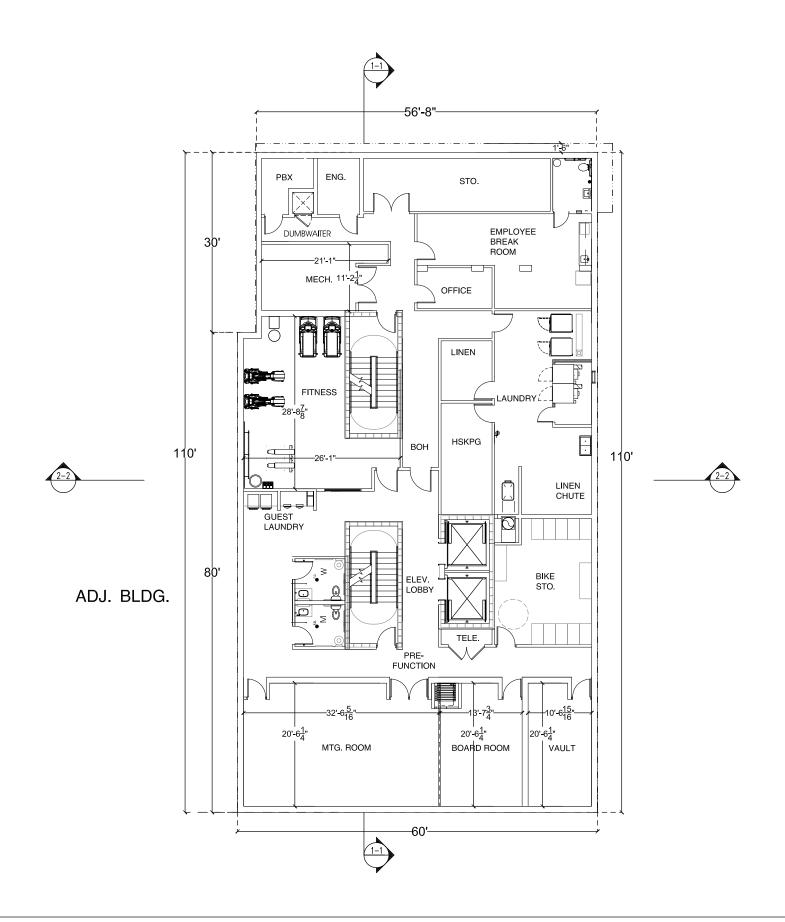


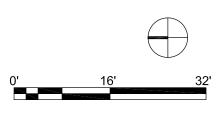
SCALE: 1" = 20'-0" DATE: 05.02.2018

FILLAT +
ARCHITECTURE



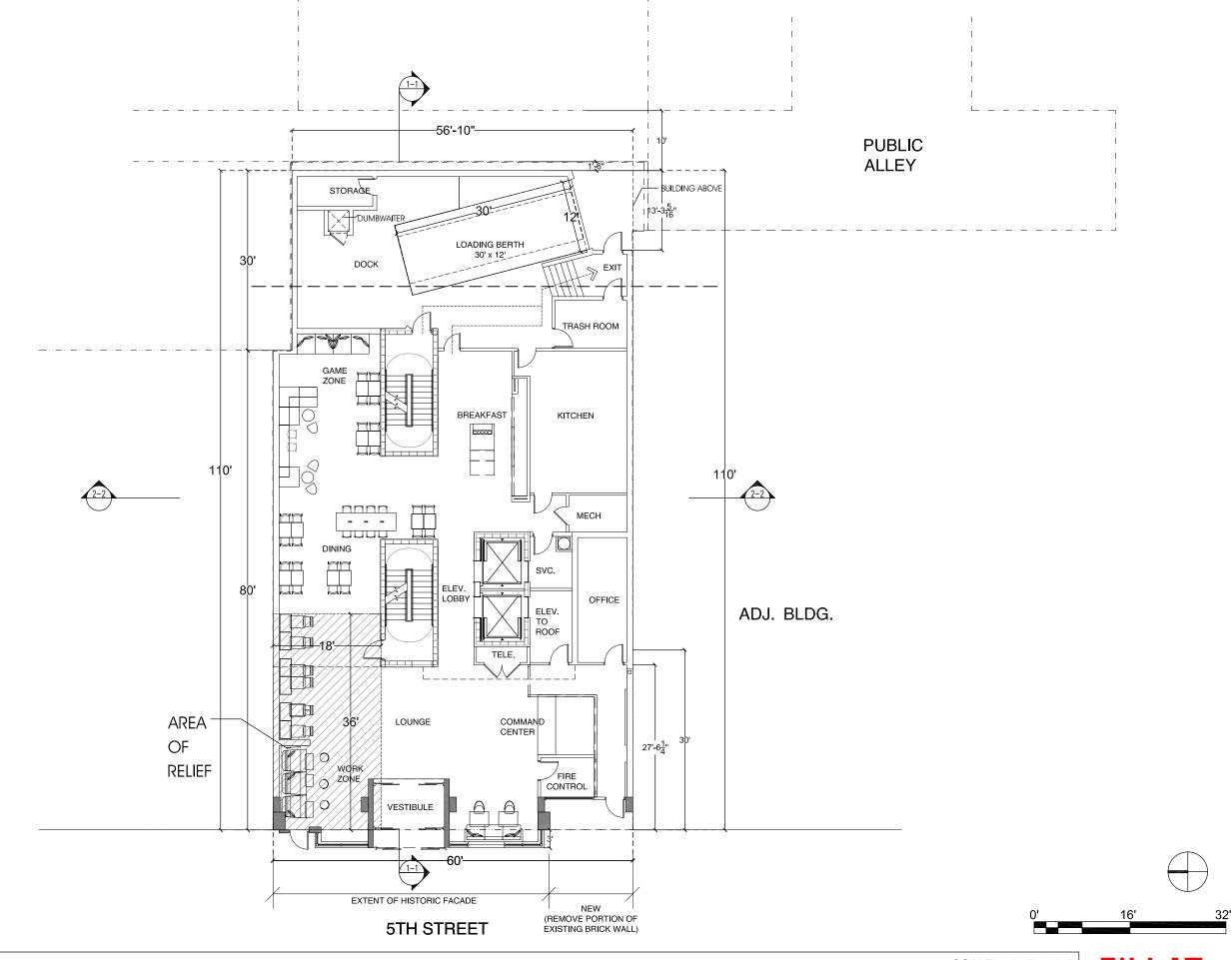
923-927 5TH ST. HOTEL





DATE: 05.02.2018

SCALE: 1/16" = 1'-0"

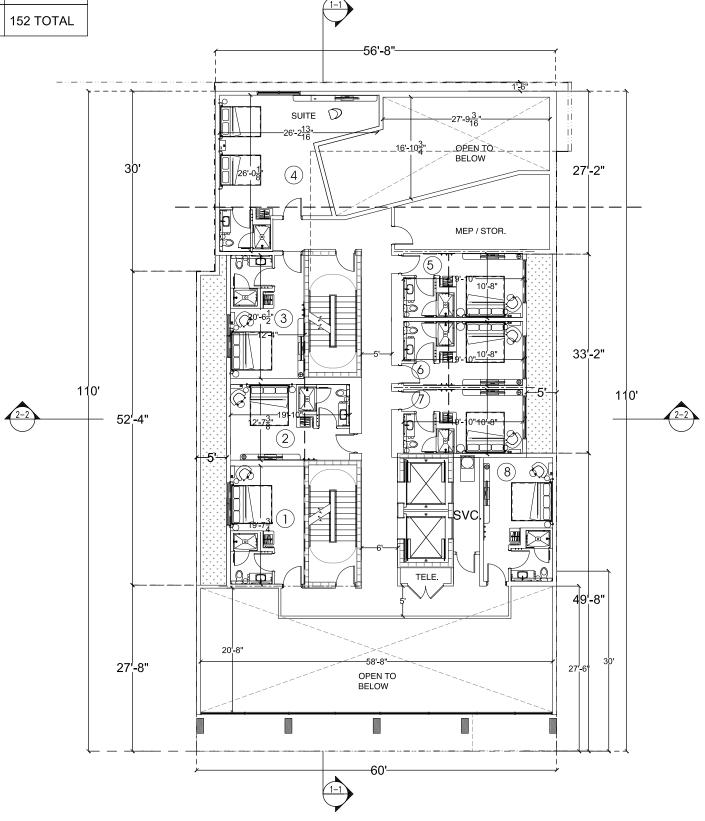


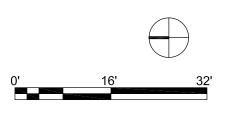
923-927 5TH ST. HOTEL SHEET | A014

SCALE: 1/16" = 1'-0"

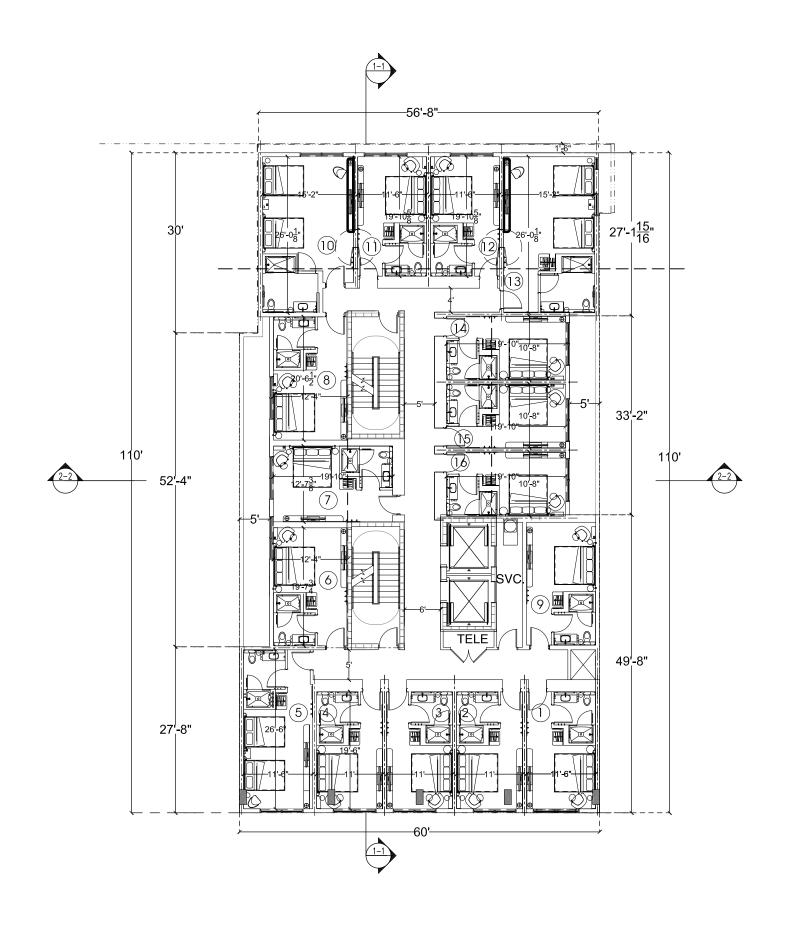


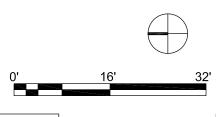
ROOM MIX SUMMARY								
LEVEL	KING	QQ	ADA	SUITE	TOTAL			
LEVEL 2	7 ROOMS	0 ROOMS	0 ROOMS	1 ROOMS	8 ROOMS			
TYPICAL x 9 FLOORS	14 ROOMS 108 ROOMS	2 ROOMS 18 ROOMS	2 ROOMS 18 ROOMS	0 ROOMS 0 ROOMS	16 ROOMS 144 ROOMS			
TOTAL	116 KING	18 QQ	18 ADA	1 SUITES	152 TOTAL			











ARCHITECTURE

#### PENTHOUSE AREA SUMMARY

HABITABLE SPACE: 2,447 SF

MECHANICAL: 55 SF

CIRCULATION/EGRESS: 588 SF

GREEN ROOF: 2,137 SF

NOTE: PENTHOUSE INTENDED FOR PUBLIC ASSEMBLY USE

FRIDAY - SATURDAY: 2AM CLOSING SUNDAY - THURSDAY: 1AM CLOSING

BAR / RESTAURANT USE RELIEF SUPPORTED BY ANC + OP

