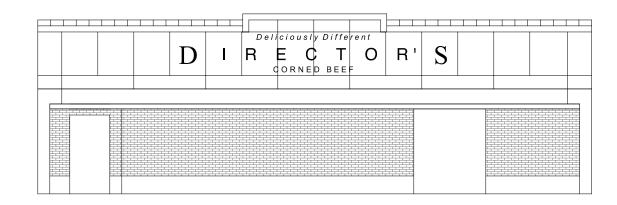
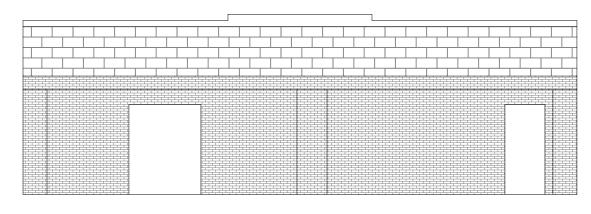


## STRUCTURE ELEVATION

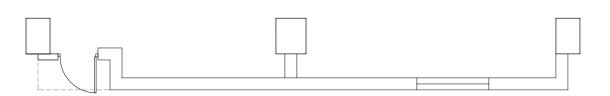
## STRUCTURE ELEVATION



WEST ELEVATION



**INSIDE ELEVATION** 



PLAN











FILLAT +
ARCHITECTURE

SCALE: 1/16" = 1'-0"

DATE: 03.07.2018